Directory Updates

Users' Guide

Directory Updates web application

Submit by: August 21, 2023



Version 1.01



Kansas leads the world in the success of each student.

MISSION

To prepare Kansas students for lifelong success through rigorous, quality academic instruction, career training and character development according to each student's gifts and talents.

VISION

Kansas leads the world in the success of each student.

ΜΟΤΤΟ

Kansans Can

SUCCESS DEFINED

A successful Kansas high school graduate has the

- · Academic preparation,
- Cognitive preparation,
- Technical skills,
- · Employability skills and
- Civic engagement

to be successful in postsecondary education, in the attainment of an industry recognized certification or in the workforce, without the need for remediation.

OUTCOMES

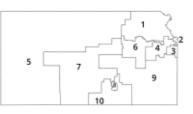
· Social-emotional growth

- Kindergarten readiness
- Individual Plan of Study
- Civic engagement
- · Academically prepared for postsecondary
- · High school graduation Postsecondary success





900 S.W. Jackson Street, Suite 600 Topeka, Kansas 66612-1212 (785) 296-3203 www.ksde.org/board



DISTRICT 1



dzeck@ksde.org

DISTRICT 6

Dr. Deena Horst

Legislative Liaison dhorst@ksde.org



DISTRICT 2

mhaas@ksde.org

DISTRICT 7

Dennis Hershberger

dhershberger@ksde.org

Chair

Michelle Dombrosky mdombrosky@ksde.org

DISTRICT 8

Betty Arnold

barnold@ksde.org

900 S.W. Jackson Street, Suite 102

Topeka, Kansas 66612-1212

(785) 296-3201

www.ksde.org

DISTRICT 3

Legislative Liaison



DISTRICT 4

Ann E. Mah

amah@ksde.org

Jim Porter Vice Chair jporter@ksde.org



DISTRICT 5

Cathy Hopkins chopkins@ksde.org

DISTRICT 10



Jim McNiece jmcniece@ksde.org



COMMISSIONER OF EDUCATION



Dr. Randy Watson

DEPUTY COMMISSIONER Division of Fis and Administrative Services



Dr. Frank Harwood

DEPUTY COMMISSIONER Division of Learning Servic



Dr. Ben Proctor

The Kansas State Department of Education does not discriminate on the basis of race, color, religion, national origin, sex, disability or age in its programs and activities and provides equal access to the Boy Scouts and other designated youth groups. The following person has been designated to handle inquiries regarding the nondiscrimination policies: KSDE General Counsel, Office of General Counsel, KSDE, Landon State Office Building, 900 S.W. Jackson, Suite 102, Topeka, KS 66612, (785) 296-3201

Kansas leads the world in the success of each student.

Revision History

Date	Reason of Change	Version	Edited By
8/11/2022	Updated Guidance for <u>Opening Date</u> & <u>Closing Date</u> on Central Office page.	1.01	Christie Wyckoff

Related Documents

Document Title	Document Location	Comments
Organization Number Request Form	School Finance → Guidelines & Manuals – within Manuals section	Non-Public Schools that do not have a KSDE Organization number will need to complete this form in order to be able to fill out the Directory Updates application and be published in the <u>Educational Directory</u> .

Directory Updates

Table of Contents

Revision History	3
Related Documents	3
Table of Contents	4
Introduction	6
Glossary	7
Open Dates	8
Enhancements	8
Alternative Schools	
Magnet Schools	
Virtual Schools	9
Service Locations	
Administrative Contacts	11
Clean-Up	11
Retired Positions	11
Active Positions	12
Access	
Current Users	
New Users	14
Navigating	
Reporting Guidance	
Grades Offered	
School Type	
Administrative Contacts	
Report Contact	
Open New Building	
Building Level	
Early Childhood Programs	
Special Ed Programs	

Close Building	31
Change Building Name	33
Reports	35
Print	35
Central Office	36
Administrative Contacts	39
Board President	46
Building Data	47
New Organizations	49
Building List Box	50
Reporting Guidance	51
Administrative Contacts	54
Daily Schedule	55
Pre-School Sessions	60
Kindergarten Sessions	64
Kindergarten Sessions	64
Participants	65
Submit (Check Data)	66
Warnings	66
Errors	66
Logout	68
Help	68
Tips	68
Printing Report	68
Saving Data	68
Contacts	69
KSDE Web Applications	69
Directory Updates	69

Directory Updates

Frank Harwood

Deputy Commissioner Division of Fiscal & Administrative Services Kansas State Department of Education fharwood@ksde.org

Dale Brungardt

Director of School Finance Division of Fiscal & Administrative Services Kansas State Department of Education <u>dbrungardt@ksde.org</u> The purpose of the Directory Updates web application is to collect directory data at both the Local Education Agency (LEA) level and School level. This includes information about points of contacts, names and locations of buildings and scheduling. Directory records are used to:

- Publish the official KSDE Directory of all schools and districts.
- Define the universe of many KSDE district and building level reports, such as Superintendents Organization Report, Principal's Building Report, Building Report Card, etc.
- Define the universe of many state level reports submitted to the US Department of Education EDFacts, which serves the following purposes at the federal level:
 - Sampling frame for statistical studies (e.g., NEAP, SASS)
 - Defines the universe for the Civil Rights
 Data Collection (CRDC)
 - Populate the list of schools used on the
 Free Application for Federal Student Aid
 (FAFSA)

Glossary

Term	Meaning
IDEA	Individuals with Disabilities Education Act
IEP	Individual Education Plan
Interlocal	An organization that provides services, like those of a Service Center, to Unified School Districts (USD). Interlocals are established by <u>K.S.A. 72-8230</u> .
KESA	Kansas Education Systems Accreditation - A new model designed to accredit systems (such as unified school districts) rather than individual schools.
KSDE	Kansas State Department of Education - A representative of the Kansas Legislature that oversees Kansas Pre K-12 education. This agency conducts the mandates of the Kansas State Board of Education (KSBE) and the United States Department of Education (USDE).
LEA	Local Education Agency - This is a generic designation used to identify a group that provides educational services, commonly referred to as the Organization or District.
NCES Organization Identification Number	A unique seven-digit number assigned to the LEA by the National Center for Education Statistics (NCES). The first two digits are the State Code (20 = Kansas), and the last five digits are unique within the state.
KSDE Organization Number	The identifier assigned to an LEA or School by KSDE.
NCES School Identification Number	A unique five-digit number assigned to schools by NCES. These are unique within each LEA and within the state. These are assigned to new schools once KSDE submits ED <i>Facts</i> Directory Files to USDE (due January 31).
Service Center	An organization that provides services such as staff development, consultation services on curriculum development, etc. to a USD in a more cost efficient and beneficial manner than USDs could do on their own.
Special Education Cooperative	A consortium of school districts that collaborate to provide Special Education Services. A sponsoring USD governs this consortium.
USD	Unified School District - A publicly funded organization that provides education while complying with state statute and regulations (including KESA).

Open Dates

The Directory Updates application is open early July to early June. There is an initial submission window of early July through August 20 in order to collect data needed for the <u>Kansas</u> <u>Educational Directory</u>. However, updates can be made at any time through early June by logging in, making the update and clicking "Save". The information that changed will be updated in our database when the user receives the "Save Successful" pop-up confirming save; there is no need to have KSDE un-submit to make changes.

Enhancements

OPEN NEW BUILDING PAGE

Alternative Schools

<u>K.S.A. 72-4241</u> defines alternative school for grades 7 and above that provide an alternative school setting for students determined by the school board as unable to benefit from other schools within the district.

Note: This field is updated by each organization each year. The status does roll over, so please pay close attention to schools that are marked as alternative and make sure they still fit the definition above.

BUILDING DATA PAGE

Magnet Schools

In past years, this fields status has rolled over from the prior school year. We have stopped this practice to make sure the field is addressed and verified each year since this date is submitted on federal reports. Therefore, any magnet schools will need to check the magnet box within the <u>School Type</u> section of the Building Data page if the building still falls within the definition of a <u>Magnet School</u>.

BUILDING DATA PAGE

Virtual Schools

(Public School Districts only)

Starting in the 2021-2022 school year, KSDE will no longer recognize virtual programs as an accredited education program (this excludes virtual schools hosted through Service Centers or Interlocals). For more information on this change, please contact <u>David Fernkopf</u>, Assistant Director of Career, Standards and Assessment Services at (785) 296-8447.

With this change, all virtual programs will need to submit a request to open a new building to be recognized as an accredited virtual school. Please see the <u>Open New Building</u> section for general information on submitting a request to open a new building; refer to the following guidance specifically for requesting to open a new Virtual School building.

- <u>Grades Offered:</u> The Grades Offered for Virtual schools can only be Kindergarten through Grade 12 and Not Graded (Adults). Please select the grades offered as certified to KSDE. If unsure what grades were certified check with your Virtual Program director.
- <u>School Type</u>: Check Virtual (please only check others if the building meets the definition of other school types; see definitions in the <u>School Type</u> section).
- <u>Building Level</u>: The only applicable options are Elementary, Jr. High, Middle School, High School and Other. Make sure to choose the building level that coincides with the Grades Offered checked. See definitions of each level in the <u>Building Level</u> section.
- Included in districts KESA? Yes
- <u>Date to Open:</u> 07/01/#### (school year)

OPEN NEW BUILDING & BUILDING DATA PAGES

Service Locations

Pre-School

If the building is being used as a service location for Pre-School, then the Pre-School Sessions section needs to be completed.

For the Pre-School Sessions section to appear, "Yes" needs to be selected in the Pre-School drop-down box for the <u>Service</u> <u>Location question</u>. The Pre-School drop-down box must be

Is this building a service location for any of the following grades? (Please select all	that apply)
Pre-School	
Select One 🗸	
Kindergarten	
Select One 👻	

either "Yes" or "No" before the page can be saved.

Kindergarten

If Kindergarten is physically being taught or offered in the building (e.g., For Public School Districts, Kindergarten is part of the grade configuration as approved by the districts School Board) than the Kindergarten Sessions section should appear when Kindergarten is checked in the Grades Offered section. However, if the building is only used as a service location for Kindergarten students than the Kindergarten check box within the Service Location question will need to be checked for the Kindergarten Sessions section section to appear.

CENTRAL OFFICE & BUILDING DATA PAGES

Administrative Contacts

The following are either new administrative contact positions or positions that were optional before and are now required to have listed (depending on organization type). If you have personnel in these positions, please add them on the <u>Central Office</u> page or <u>Building Data</u> page as appropriate.

- <u>Special Education (MIS) Data Clerk:</u> the individual who submits student level special education data to SPEDPro. May also submit provider data to CAPS, Directory data, KIAS data, Outcomes part B and in some cases KIDS collection records.
- <u>School Safety Contact:</u> This may be a School Resource Officer (SRO), Safety Coordinator, the head of your school-based police, or the Superintendent. You can add contacts for the organization on the Central Office page and/or specific contacts for each building on the Building Data page.

Clean-Up

Please review the list of required contacts for your organization on the <u>Central Office</u> and <u>Building Data</u> pages. Remove any contacts currently listed that are not required or applicable. This will ensure data is clean and contacts within your organization are only receiving communication that is applicable to them.

Retired Positions

The position list was streamlined to include only broad positions, therefore, positions that were too specific have been retired. Retired positions and their associated contact will still appear on the <u>Central Office</u> and <u>Building Data</u> pages, and an error message will appear at the top of the screen if an attempt to save the page is made with retired positions still listed. Refer to the Retired Position list below and update the contacts with retired positions with a Suggested Active Position listed below or delete the contact listed with the retired position. *See the <u>Active</u> Position List below for all positions you may choose from.*

Retired Position	Suggested Active Position	
Assistant Coordinator	Select specific position of jobs contact coordinates.	
Assistant Director, Personnel	Staff Development Director <u>or</u> Human Resources Director	
Assistant Superintendent, Business Affairs	Chief Financial Officer <u>or</u> Business Manager	

Active Positions

21st Century Community Learning Center Contact	Kansas Education Systems Accreditation (KESA) Contact, District
Activities or Athletics Director	Kindergarten Readiness Snapshot (ASQ)
Administrative Services	Coordinator, Building
Board Clerk	Kindergarten Readiness Snapshot (ASQ)
Business Manager	Coordinator, District
Career & Technical Education Director	Library Media Services Director
Chief Financial Officer	
Communications Director	Licensed Personnel Report Contact
Controller	Maintenance of Effort Contact
	Principal
Counseling and Student Support Services	Principal, Assistant or Associate or Vice
Director	Professional Development Council Chair
Curriculum and/or Instruction Director	Purchasing Director
Director	School Counselor
Dropout Graduation Summary Report (DGSR)	School Safety Contact
Contact	Special Education (MIS) Data Clerk
Early Childhood Coordinator	Special Education Assistant Director
Education Director, Elementary	Special Education Director
Education Director, Secondary	Staff Development Director
Educator Licensure Coordinator	Student Services Director
E-Rate Coordinator	Superintendent
Executive Director	Superintendent, Deputy or Associate or
Facilities Director	Assistant
Financial Officer	Superintendent, Interim
Food Service Director	Superintendent's Assistant
Grant Director	Targeted Improvement Plan Contact
Head Start Director	Technology (IT) Director
Head Teacher	Technology Contact
Homeless Children & Youth Liaison	Test Coordinator, Building
Human Resources Director	Test Coordinator, District
IDEA VI-B Application	Title Services Director
IDEA Private School Participation	Transportation Director
Kansas Education Systems Accreditation	Virtual Programs Director
(KESA) Contact, Building	
· - / / - · - · · · · · · · · ·	

Access

Current Users

If you already have access to <u>KSDE's Web Applications site</u>, log in and make sure you have "Directory Updates" in your list of web applications.

- 1. Go to KSDE's Web Applications site.
- 2. Log in and click Accept on the Legal Notice screen.
- 3. Check to see if you have **Directory Updates** in your list of web applications (it may be a different number on your screen than number shown in the screen shot below).
 - If you do, click **Directory Updates**.
 - If you do not, click Manage My Account and then continue to <u>Step 4</u>.

	User Logi	n for KSDE Web Applications
	My KSDE V	Web Applications
Manage My Account		Log Off
1. Annual Statistical Report(18		** Legacy Applications Login
 Annual Statistical Report(18E) - Special Access 3. Directory Updates - Legacy. 4. Directory Updates - Special Access - User approval pending or application not active. 5. Directory Updates 2020 		For all legacy applications you will need to log in again.

 If your account has district level access, Directory Updates will be available to add to your current account. Scroll down the list of applications (in alphabetical order), to check the box next to Directory Updates, then select District in the Application Access Level column.

Updates District	^
	\sim

- Note: If you do not see Directory Updates listed here, your account does not have district level access. Please see the <u>New Users</u> section below to register a new account with district level access.
- Tip: If you must register for a new username and password, take a minute to note what current web applications you are registered for and what user level you are for each. Then, when you re-register for a new username and request access to the Directory Updates application, you can also request access to the web applications you were already registered for and have all web applications you use available to you under your new username and password.

5. Scroll down to the bottom and fill in the three fields under In Case You Forget Your Password.

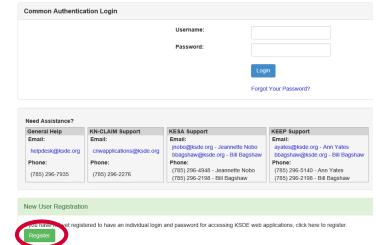
IN CASE YOU FORGET YOUR PASSWORD:	
Enter your birthdate, then choose a question to which only you know the answer and which has nothing to do with yo by asking you to enter your birthdate and the answer to this question:	our password. If you forget your password, we'll verify your identity
Birthdate (MM/DD/YYYY):*	
Question:*	
Answer (this field is case-sensitive):*	
Submit	

- 6. Click Submit.
 - Once submitted, KSDE's IT department will email the contact denoted as the
 organizations main contact on the Directory Updates web application for approval.
 Once approved by the organizations main contact, KSDE's IT department will add
 the requested application to your account then send you an email to let you know
 that you now have access the requested application.
- 7. Go to KSDE's Web Applications Site and log in.
 - You should see all web applications you have requested access to. The ones you have been granted access to will be clickable. The ones that are pending approval for access (or applications you have access to, but are currently not open for submission) will be greyed out.
 - Note: If the organizations main contact approved access outside of KSDE's office hours (Monday through Friday, 8:30 AM to 4 PM), you will be granted access once KSDE office reopens.

New Users

Individuals who do not have access to <u>KSDE's Web Applications site</u> will need to register for access.

- 1. Go to <u>KSDE's Web Applications</u> <u>Site</u>.
- 2. Click Register



- 3. Enter in the required information.
 - Make sure to select your organization from the Organization drop-down list.
 - Make sure to select All Buildings in the Building drop-down list. This will populate below a list of applications to sign up for.

Note: If you select a specific building instead of "All Buildings", the Directory Updates application will <u>NOT</u> populate in the list of applications.

Back to Login Page			
* Indicates required fie	d.		
Please enter your	contact information:		
First Name:*			
Last Name:*			
Phone #:*			
Email Address:*			
Please select the organ	ization and building that you belon	1 to:*	
Please select the orgar Organization: USD 101	ization and building that you belong Erie-Galesburg	j to:* ─ <mark>Building:</mark>	**** Please select a building ****

Tips: Do not use spaces when defining username.

When creating your password keep in mind the password requirements shown on the screen.

You will need to remember the username, password, security question & answer and birth date entered as KSDE does not store this information.

• Scroll down and check Directory Updates, and make sure District is selected in the Application Access Level column.

⊡Directory Updates	District	^
		\sim

• Please go through and check any other applications you would like to register for well as selecting the Application Access Level for each one.

- 4. Click Submit.
 - Once submitted, KSDE's IT department will email the contact denoted as the
 organizations main contact on the Directory Updates web application for approval.
 Once approved by the organizations main contact, KSDE's IT department will add
 the requested application to your account then send you an email to let you know
 that you now have access the requested application.
- 5. Go to KSDE's Web Applications site and sign in.
 - You should see all web applications you have requested access to. The ones you have been granted access to will be clickable. The ones that are pending approval for access (or applications you have access to, but are currently not open for submission) will be greyed out.
- Tip: If you forget your <u>KSDE's Web Applications site</u> password, click Forgot Your Password? on the Authentication screen then enter your username and click Send Password Reset Token. A link will be emailed to the email address connected with your username. Click on the link in the email to open a web page where you will create a new password and then will be directed to the login screen to log in with the new password.
- Note: KSDE does not know your password; you are responsible for managing and remembering it.
 - 6. Click **Directory Updates** to open the applications Home page (shown here). To fill out the Directory, use the navigation menu on the leftside of the screen.



- Note: If the Directory Updates application is not accessible after requesting access either as an additional application for a current user or registering as a new user, then please contact our IT Help Desk (<u>helpdesk@ksde.org</u>) at (785) 296-7935.
- Tip: The Home page of the Directory Updates application shows the current organization associated with the username. If this organization is incorrect, please reference the <u>New Users</u> section to register as a new user for the correct organization.

Navigating

The top of all screens in the Directory will show your username and access level. When you click on the person icon on the top, right corner of the screen, you can navigate directly to all other web applications your account has been approved for.



Use the left-hand menu to navigate through the application. This menu will look different depending on what type of organization the username is associated with. All users should have the following links available: Home, Open New Building, Close Building, Reports, Central Office, Logout and Help.

The table below shows the additional links available specific to the organization type.

Organization Type	Additional Navigation Menu Links
Public School District	Board President
Service Centers	Service Center Participants
Interlocal	Interlocal Participants
Special Education Cooperative	Special Education Cooperative Participants
Infant Toddler Network	Infant Toddler Network Participants

Reporting Guidance

This section goes through each page of the Directory Updates application and gives guidance on the data needed for each field that appears on more than one page of the application. Please see each page's section below for guidance on fields that only appear on that page.

Field	Located on	Description
Location Address	Open New Building	Physical Address of Building.
	Central OfficeBuilding Data	<u>Special Education & Early Childhood Programs:</u> use the physical address of either the local Special Education office, Special Education Coop, Interlocal or Service Center.
Mailing Address Same as Location Address?	 Open New Building Central Office Building Data	Check this box if the mailing address is the same as the location address and the data will auto fill the mailing address fields.
Mailing Address	 Open New Building Central Office Building Data	Address you would like correspondence for the building to be mailed to. <u>Note:</u> The address on the <u>Central Office</u> page is where correspondence to the head of organization will be mailed to.
		<i>Special Education & Early Childhood Programs:</i> use the address where correspondence for the program should be mailed to; either the local Special Education office, Special Education Coop, Interlocal or Service Center.
Year Construction Completed	 Open New Building Central Office (optional) Building Data 	Enter the 4-digit year the construction of the building was completed. This field is used to determine the age of the building.
Phone Number	Open New Building	Main phone number for the building.
	Central OfficeBuilding Data	<i>Special Education & Early Childhood Programs:</i> phone number for either the local Special Education office, Special Education Coop, Interlocal or Service Center.
Fax Number	Open New Building	Main fax number for the building.
(optional)	Central OfficeBuilding Data	<u>Special Education & Early Childhood Programs:</u> fax number for either the local Special Education office, Special Education Coop, Interlocal or Service Center.

Field	Located on	Description
Email Address (optional)	 Open New Building Central Office Building Data	Email address for the building. If there is not one, please leave blank. <u>Note:</u> If you do not enter, you must select "Principal Email" or "Superintendent Email" as the address you want printed in the <u>Published Directory</u> .
Website Address • Open New Build • Central Office • Building Data		Website for the building. Use the districts website if the building does not have its own website. Special Education & Early Childhood Programs:
		website for either the local Special Education office, Special Education Coop, Interlocal or Service Center.
County Building is Located	 Open New Building Building Data	Please select the county the building is physically located in; not the organizations home county.
Requestor's Name	 Open New Building Close Building Change Building Name 	Enter the first and last name of the contact that can answer questions about the request.
Requestor's Phone Number	 Open New Building Close Building Change Building Name 	Enter a valid phone number of the person listed as the contact for the request.
Requestor's Email	 Open New Building Close Building Change Building Name 	Enter a valid email address of the person listed as the contact for the request.
Administrative Co	ontacts	
Title	Central OfficeBuilding DataBoard President	Select the appropriate title for contact from the drop-down list.
First Name	Central OfficeBuilding DataBoard President	Enter contacts first name. <u>Note:</u> On the <u>Central Office</u> and <u>Building Data</u> pages "Vacant" may be entered for some required contacts. See the required contacts section within the <u>Central Office</u> and <u>Building Data</u> pages below for more information.
Last Name	Central OfficeBuilding DataBoard President	Enter contact's last name.
Suffix	Central OfficeBuilding DataBoard President	Select the appropriate suffix (if applicable) for contact from the drop-down list.

Field	Located on	Description
Position	Central OfficeBuilding Data	Select contacts position from the drop-down list. <u>Note:</u> If the contact holds multiple positions in the list, please list them for each position.
Email Address	Central OfficeBuilding DataBoard President	Enter contacts valid email address.

Grades Offered

This shows on the <u>Open New Building</u> and <u>Building Data</u> pages. The building MUST have the grade selected to submit KIDS records for students in that grade. This information is also used for federal reporting purposes. Please make sure you only have grades checked that you are offering to teach in the building (e.g., For Public School Districts, this will be the grade configuration as approved by your districts School Board).

Note:	Please check all grades the building offers regardless of enrollment of those grades for the current school year.
Example:	Building Offers Grades 9-12, but there are not any 9 th Grade students enrolled for the current school year. However, if there was 9 th Graders to enroll, then they would be served. Therefore, Grade 9 would and should be checked as offered.

Please make sure that the <u>Building Level</u> correlates with the Grades Offered within the building. If you feel the building level needs updated, please contact School Finance at (785) 296-3872. *See instructions below for <u>Special Education & Pre-School Programs</u>.*

A building with "Virtual" checked under School Type, may only offer Kindergarten through Grade 12 and Not Graded (Adults) per <u>K.S.A. 72-3712</u>.

Grades Offered

Grade	Description
Child Care	Early childhood care or education facility.
Pre-School Aged without IEP	KIDS Grade Level 00, 01, 02, or 030, 1, 2, 3, 4, or 5-year-olds that do NOT have an IEP. Age on August 31 ofcurrent school year.Includes:buildings within Public School Districts, Interlocals or Service Centers that serve students in a Parent as Teachers program.

Grades Offered

Grade	Description			
Pre-School Aged with IEP	KIDS Grade Level 01, 02, or 03 0, 1, 2, 3, 4, or 5-year-olds with an IEP. Age on August 31 of current school year.			
Pre-School Aged At-Risk (3-Years Old)	KIDS Grade Level 33 (3-Years Old)KIDS Grade Level 04 (4-Years Old)Note:Note:These grade levels are only applicable to Public School Districts, Service Centers, Interlocals & Special Education Cooperatives.Students in the State Preschool-Aged At-Risk program (must be 3- or 4-years old on or before August 31) that do not have an IEP for a disability and meet one of the following criteria:			
Pre-School Aged At-Risk (4-Years Old)	 poverty (qualifies for free meals) single parent family Department for Children and Families (DCF) referral one parent lacks HS diploma or GED teen parent qualifies for migrant status limited English proficiency developmentally or academically delayed based on validated assessments child homelessness 			
Grade	Description	Grade	Descrip	otion
Kindergarten	KIDS Grade Level 05	7	KIDS Gra	ade Level 12
1	KIDS Grade Level 06	8	KIDS Gra	ade Level 13
2	KIDS Grade Level 07	9	KIDS Gra	ade Level 14
3	KIDS Grade Level 08 10 KIDS Grade Level 15		ade Level 15	
4	KIDS Grade Level 09 11 KIDS Grade Level 16		ade Level 16	
5	KIDS Grade Level 1012KIDS Grade Level 17		ade Level 17	
6	KIDS Grade Level 11			
Grade	Description			
Not Graded (Adults)	eighteen (18) and whose §	5-year cohort	(beginnin	on student over the age of g his/her freshman year) has er) on or before October 1.

Grades Offered

Special Education & Early Childhood Programs

Only mark what you know is applicable. If unsure, mark all grades as shown below for each specific program.

Program Type	Grades Applicable
Home	K-12 & Pre-School Aged with IEP
Off Site Non-Public Building (Off-Site Community Based)	K-12 & Pre-School Aged with IEP
K Time Program without SpEd (Early Childhood Program – General)	Kindergarten, Pre-School Aged without IEP & Pre-School Aged with IEP
Public Off Campus (Public School Administered)	K-12 & Pre-School Aged with IEP *adjust grades offered section as applicable to program.
Community Based Pre School	Pre-School Aged with IEP
Incarceration	6-12 *adjust grades offered section as applicable to program.
Public Off Site Pre School (Off-Site Pre-School)	Pre-School Aged with IEP

School Type

This shows on the <u>Open New Building</u> and <u>Building Data</u> pages. Choose all that are applicable for school buildings. Charter and Virtual may only be updated by KSDE staff. If you feel these are selected (or not selected) correctly, please contact School Finance at (785) 296-3872.

<u>Special Education & Early Childhood Programs:</u> All options should be unchecked.

School Type

Туре	Grades Applicable
Magnet	 A magnet school or program is a special school or program designed to: Attract students of different racial/ethnic backgrounds for the purpose of reducing, preventing or eliminating racial isolation (>50% minority enrollment). Provide an academic or social focus on a particular theme (e.g.,
	 Provide all academic of social focus off a particular theme (e.g., science/mathematics, performing arts, gifted/talented, or foreign language.)
Charter	A charter school as defined by <u>K.S.A. 72-4206</u> .
(read only on Building Data page)	This field is updated internally at KSDE for the current year by the end of August. <i>If you feel that a buildings status is incorrect, please <u>contact us</u>.</i>

School Type

Туре	Grades Applicable
Virtual (read only on Building Data page)	Must be offered for credit; use distance learning technologies which predominately use internet-based methods to deliver instruction; involve instruction that occurs asynchronously with the teacher and pupil in separate locations; requires the pupil to make academic progress toward the next grade level and matriculation from Kindergarten through High School graduation; requires the pupil to demonstrate competence in subject matter for each class or subject in which the pupil is enrolled as part of the Virtual School; and requires age-appropriate pupils to complete State Assessment tests (K.S.A. 72-3712). If this is checked only Kindergarten through Grade 12 and Not Graded (Adults) can be checked within the <u>Grades Offered</u> section.
	Please see KSDE's <u>Virtual Schools</u> site for more information.
Alternative	Per <u>K.S.A. 72-4241</u> , an alternative school for grades 7 and above that provides an alternative school setting for students determined by the school board as unable to benefit from other schools within the district. <u>Note:</u> This field is updated by each organization each year. The status does roll over, so please pay close attention to schools that are marked as alternative and make sure they still fit the definition above.
Print Building in Directory? (Building Data page only)	Check this if you would like the building to be published in the <u>Educational</u> <u>Directory</u> . <u>Note:</u> All accredited buildings will be printed in the <u>published Directory</u> regardless of what you mark on this page. Once we post the published Directory any changes made here will NOT happen until the following school year.

Administrative Contacts

This shows on the Central Office and Building Data pages. Please list all key administrators associated with the building by taking time to look through the **Position** drop-down box and list any personnel as a contact for the positions in the building. See the <u>Enhancements section</u> above for a list of all active positions as well as new positions added and consider adding contacts within your organization (if applicable).

- Click Add to insert a new row to add those contacts to your list.
- For any positions that have been eliminated, check their delete box. Once you save the page, those contacts will be deleted.
- If there is a vacancy for a required position, please enter Vacant in the first name field, then leave all other fields blank. Not all required positions are allowed to be submitted with "Vacant". Please see below.

The following positions are required on more than one page of the Directory Updates application. Please see the Administrative Contacts sections within the <u>Central Office</u> and <u>Building Data</u> sections below for positions that are only required on those pages. Some positions are only required for specific organization types. Click on each position to go to the reporting guidance for that position:

- Licensed Personnel Report (LPR) Contact
 Principal or Head Teacher*
- Required positions that cannot be vacant are listed with an asterisk (*) in the list above or the table below and must have valid contact information entered before the page can be saved.
- Tip: For required positions already listed with a contact that is no longer in that position, simply update the line with the new contact information instead of checking the box to delete and adding a new line with the new contact.

If there is a line that needs deleted, but has a required position in it, simply change the position to one that is not required, like "Administrative Services".

Administrative Contacts

Position	Located On	Organizations Applicable to	Description
* Principal or Head Teacher	 Open New Building Building Data 	All	The main contact for the building even if their title is not Principal or Head Teacher. <u>Special Education & Early Childhood Programs:</u> enter the Special Education Director's contact information.
Licensed Personnel Report	 Central Office 	 Public School Districts State Schools	Point of contact responsible for submitting the License Personnel Report and the Fall/Spring Vacancy Reports within Educator Data Collection System (EDCS). Contact
(LPR) Contact	 Building Data 	 Private Schools (Accredited) Private Schools (Nonaccredited) 	will receive notifications and correspondence submitted within EDCS to include suspense dates, system updates, and any other communication regarding the License Personnel Report and Fall/Spring Vacancy report.

* Cannot enter "Vacant" in the first name field of the required contact.

Report Contact

This should be the name of the person that filling out the Directory Updates application and can go in and make necessary updates throughout the year as needed. Please do not list a contact that does not have access to the Directory Updates application.

Open New Building

The Open New Building page is where users submit requests to open a new school or program for their organization. Once the submit button is clicked, a pop-up notification will confirm that the request has been submitted. An email confirming the request will go out to the person listed on the request as well as the <u>main contact of the organization</u>. KSDE will review the request and generate an email notification to the person listed on the request as well as the <u>main contact of the organization</u>. If approved, please log into the Directory Updates application and complete the rest of the information required for the building on the <u>Building Data page</u>.

The following are the fields you will find on the Open New Building page. Click on each item to go to reporting guidance for that field:

- Year Construction Completed
- <u>New Building Name</u>
- Location Address (Street, City, State & Zip)
- <u>County Building is Located</u>
- <u>Mailing Address</u> (Street, City, State & Zip)
- Email Address
- Website Address
- <u>Phone Number</u>
- Fax Number
- Grades Offered

- <u>School Type</u> (Alternative, Magnet & Virtual)
- Building Level
- Email to Print in Directory
- Explanation for Opening
- <u>KESA Accreditation Status</u>
- Date to Open
- <u>Requestor's Name</u>
- <u>Requestor's Phone Number</u>
- <u>Requestor's Email</u>

fear Building Construction Completed		rogram		5.51 LI	rie-Gale	loodig													
YYYY)																			
New Building Name:																			
	Street a	ddress		City			State	,				Zip	Code				c	ounty Bu	Iding is locat
ocation Address PO Boxes are NOT accepted):																		Selec	One
Check if the Mailing Address is the sar																			
Mailing Address.	Street a	iddress or PO	Box	City			State	,				Zip	Code						
mail Address:																			
Veb Site Address:																			
hone Number:																			
ax Number:																			
kades Offered.																			
		Pre-School		Pre-School Aged	Pre-School Aged														Non-
	Child Care	Aged without IEP	Aged with IEP	At-Risk (3 Year Olds)	At-Risk (4 Year Olds)	Kindergarten	1st Grade	2nd Grade	3rd Grade	4th Grade	5th Grade	6th Grade	7th Grade	8th Grade	9th Grade	10th Grade	11th Grade	12th Grade	Graded (Adults)
			0																
School Type (select all that apply):	Alternative	e 🗌 🛛 Maç	gnet 🗆	Virtual															
Bidg. Level	Seler	ct One		~															
Which email address do you want printed in the directory?	c)Principal Er	mail OBuild	ing Email															
							10												
Opening (50 words or less) s this building included in the listrict's Kansas Education	- Sele	ict One 🗸					li												
Opening (50 words or less) s this building included in the listrict's Kansas Education	- Sele	ict One – 🗸					A												
Opening (50 words or less) s this building included in the listinct's Kansas Education systems Accreditation (KESA)? Date to Open (<i>MMDD/YYYY</i>):	- Sele	ct One 👻]				li li												
Opening (50 words or less) strils building included in the Istrict's Kanaas Education lystems Accreditation (KESA)? Date to Open (MMcDD/YYY) the above KESA question is "Yee", the no the Date to Gom must be		ct One 👻]																
Explanation for Opening (50 words or lass) sthis building included in the Istinct's kanaas Education systems Accreditation (KESA)? Date to Open (MMDD/YYYY): the abox EESA exection is "Yes", the the Date to Open must be alther January 1 or July 1.			questor's Pho	ne Number:		R	A	's Email											

Field	Description
New Building Name	Name of building or Program you are requesting to open.
Which Email Address do you want printed in the directory?	Select between the Building email (from the Building Email address field) and the Principal's Email (from the Administrative Contacts section, which is entered on the Building Data page once the building is approved) to be printed in the <u>published Directory</u> .
Explanation for	Please give a short, fifty (50) words or less, explanation for submitting the request to open a new building.
Opening	<u>Special Education & Early Childhood Programs:</u> enter "New Special Education program".
KESA (Is this building included in the district's Kansas Education Systems Accreditation?)	If the building is currently going through the accreditation process, or is within an organization that is currently accredited AND state reporting will be required, then please select "Yes". Otherwise, select "No". <u>Note:</u> If building does not offer Kindergarten through Grade 12, select "No".
	Special Education & Early Childhood Programs: select "No".

Field	Description
	Please give the date that the building will be open for students to attend in MM/DD/YYY format. The date must be July 1.
Date to Open	<i>Special Education & Early Childhood Programs:</i> the date will be July 1 and the year will be the start of the school year you are opening the program.

Building Level

Please select the level that is the most appropriate for the building per the descriptions below. See the <u>Special Education</u> & <u>Early Childhood</u> sections for specific program guidance.

Building Level

Le	vel	Description				
5	Child Care (Pre-Elementary)	A childcare program for any child who is three-years old or older and any infants, toddlers or children of pupils or employees of the school district. <u>K.S.A. 72-1421</u>				
		A school classified as elementary by state and local practice and usually includes Grades 6 and below.				
4	Elementary	Combined Elementary and Intermediate Schools (buildings offering grades within K-9) <u>Note:</u> combined Elementary & Intermediate Schools (buildings offering grades within K-9) may also be classified as Jr. High School or Middle School, but it is suggested to use the building level that encompasses most of the grades the building serves (i.e., K-9 building would be Elementary).				
7	Middle School	A separately organized and administered school intermediate between elementary and senior high schools and usually includes Grades 6 to 9.				
3	Junior High School	For combined Elementary and Middle Schools or Jr. High Schools it is suggested to use the building level that encompasses most of the grades the building serves (i.e., 5-9 building suggested to be Middle School or Jr. High School, but 4-8 or 3-8 building could be Elementary, Middle School or Jr. High School)				

Building Level

Le	vel	Description
		A school offering the final years of schoolwork necessary for graduation, usually including Grades 9 to 12.
2	High School	Combined Middle Schools or Junior High Schools and High Schools (buildings offering grades within 5 to 12). <u>Note:</u> Elementary and Secondary Schools (Public School buildings offering grades ALL K-12 or Private, Nonaccredited School buildings offering grades 1-12) are classified as 'Other'.
10	<u>Infant-Toddler</u> <u>Network</u>	tiny-k programs that assist in maintaining and implementing coordinated, comprehensive, multidisciplinary early intervention services for infants and toddlers with disabilities (birth to age three) and their families.
11	Juvenile Detention Center	A public or private facility which is used for the lawful custody of accused or adjudicated juvenile offenders and which shall not be in jail. <u>KSA 72-1173</u>
6	Kitchen Unit	A facility with the purpose of food preparation for schools. The Kitchen Unit may be a stand-alone facility or part of a larger building. <u>Note</u> : This building will not show on the Building Data page to update.
0	Creasial Cabaal	A school that exists to provide education for a specific student
8	Special School	population (e.g., Kansas School for the Blind or any Special Education Program that does not fall in one of the Special Education or Early Childhood levels).
9	Other	Elementary and Secondary Schools (Public School buildings offering ALL grades K- 12 or Private, Nonaccredited School buildings offering ALL Grades 1-12)

Early Childhood Programs

Organizations may choose to open Early Childhood program buildings within the Directory Updates application to obtain state student IDs for students within these programs. This allows organizations to use the Early Childhood program building as the students' attendance building when uploading student records to KIDS. Early Childhood buildings cannot be used as students' accountability or funding building, therefore, not eligible for <u>KESA</u>.

Early Childhood Programs

Level	Description
27 Community Pre School or Child Care Center	Early childhood care and education facility licensed by the Kansas Department of Health and Environment.
23 Early Head Start	Programs that provide family-centered services for pregnant women and families with children under age 3.
21 General (K Time Program without SpEd)	Other early childhood programs where educational services are not delivered <i>(e.g., Group day care programs, child development centers, etc.)</i> .
26 Head Start	Programs that promote school readiness of children from 3 to 5 years.
24 Healthy Families	Healthy Families America (HFA) is a family support and evidence- based home visiting program.
25 Other	All other early childhood programs or services, including buildings that house multiple programs. <u>Example:</u> At-Risk Programs
22 Parents as Teachers®	The evidence-based affiliate model provides parents with the skills and knowledge they need to help make informed decisions regarding their child's education. <u>Includes:</u> personal visits, group connections, health, vision, hearing & developmental screenings, and supports family connections with other community services.
28 Part C Infant Toddler (tiny-k)	Provides early intervention services for Kansas families with infants or toddlers (birth-to-3-years) who have developmental delays or disabilities.

Special Ed Programs

Level		Description
18	Community Based Pre School	Service settings at a privately-run pre-school Example: Commercial or religious based preschools open to any child in the community). Note: The Grades Offered section may only have the following Grades checked: Child Care, Preschool Aged without IEP, Preschool Aged with IEP, Preschool Aged At-Risk (3-Years Old) & Preschool Aged At-Risk (4-Years Old).
15	Home	Service settings in the home or residence of the student, parent or caregiver.
13	Hospital	Service settings at local or county hospitals, in-patient treatment centers, etc.
16	Incarcerated	Service settings at correctional facilities. <u>Example:</u> Local or county jails or privately run adult correctional facilities, etc.
12	Off Site Community Based (Off Site Non Public)	Service settings at public or private locations in the community. <u>Example:</u> Public libraries, swimming pools, parks, community centers, doctor's office, job sites, shopping centers, etc.
14	Off Site Pre School (Public Off Site Preschool)	Public school administered pre-school program that is notlocated in public school buildings.Example:Classrooms housed in rented/store front buildings, temporary sites used during construction, mobile trailers, etc.Note:Use this building level for programs that ARE in a public-school building, but a building number is needed for data reporting purposes.
20	Out of State Building (All Out of State)	<u>KSDE use only</u> – do not choose this building level. Special Education schools located outside of Kansas.
17	Private Nonaccredited (Private/Parochial Nonaccredited)	<u>KSDE use only</u> – do not choose this building level. Service settings at schools that are not accredited & not seeking accreditation via KESA.
19	Public School Administered (Public Off Campus)	Public school administered program not located in public school buildings. <u>Example:</u> Alternative schools, day schools, or 18-to 21-year-old student programs housed in buildings that cannot be used as accountability or funding building for students' KIDS records.

Close Building

The Close Building page is where users will go to submit a request to close schools or programs within their organization. Once the submit button is clicked, a c pop-up notification will confirm that the request has been submitted. An email confirming the request will go out to the person listed on the request as well as the <u>main contact of the organization</u>. KSDE will review your request then send an email notification to the person listed on the request as well as the <u>main contact of the organization</u>. If the request is denied, the building will need to be updated on the <u>Building Data page</u> of the Directory Updates application for the school year.

The following are the fields on the Close Building page. Click on each item to go to the reporting guidance for that field (if not linked, the field is not editable and is for informational purposes only):

- <u>Select Building or Program to Close</u>
- Location Address
- Submit Enrollment (Accredited) only visible if
 applicable
- Building No
- County (organizations Home County)
- Building Level
- Org NCES ID only visible if applicable
- Building Type

- Bldg NCES ID only visible if applicable
- Explanation for Closing
- Will the Building be torn down?
- Date to Close Building
- <u>Compliance with School Buildings Closing</u>
 <u>Procedure</u>
- <u>Requestor's Name</u>
- <u>Requestor's Phone Number</u>
- <u>Requestor's Email</u>

KANS# EDUCA	Directory Updates	Org. #: A0600 Org. Name: Northeast Kansas Technical College	Username: cwyckoff Access Level: KSDE Admin	
*	Home	Close Building or Program		
	Report Contact	- Select Building or Program to Close - V Building No:	Building Level:	Building Type:
	Open New Building	Location Address: County: Accredited Building?		
	Close Building	Explanation for Closing (50 words or Less):	Will the building be torn down?	Date to close this Building? (MMDD/YYYY)
	Change Building Name	Explanation for Closing (50 words or Less).	- Select One - Y	06/30/ 06/30/
	Reports			
1	Central Office	Verification of Compliance with Kansas Statutes 72-1431 School Buildings	Closing Procedure.	
	Building Data	Select One Y		
u	Submit	Requestor's Name: Requestor's Ph	one Number: Requestor's Email:	
	Logout			Submit
0	Help			

Close Building

Field	Description
Building or Program to Close	 Select the building you want to close from the building drop down box. The Address, County, Building No., Building Level & Building Type will then populate. <u>Note:</u> Any request for the following Special Education or Early Childhood Programs will be denied: Special Ed Program - Home Special Ed Program - Off Site Community Based (Off Site Non Public) Early Childhood Program - General (K-Time Program without SpEd)
Explanation for Closing	Please give a short, fifty (50) words or less, explanation on why the building is closing.
Will the building be	Check this box only if the district is tearing down the building. <u>Note:</u> All <u>program buildings</u> (e.g., does not submit state reports like enrollment) should select "No".
torn down?	Special Education & Early Childhood Programs: Select "No".
Date to Close	Please give the date that the building will close in MM/DD/YYY format. <u>Note:</u> Should be 6/30 of the current year or earlier.
Compliance with School Buildings Closing Procedure	Check box if you are complying with <u>K.S.A. 72-1431</u> , School Buildings Closing Procedure. If you submit enrollment for the building and you are not sure, check the box for "Yes". <u>Note:</u> If the building does not submit state reports (e.g., does not submit enrollment), select "No". <u>Special Education & Early Childhood Programs:</u> Select "No".

Change Building Name

The Change Building Name page is where users go to submit a request to change a current school or program name within an organization. Once the submit button is clicked, a pop-up notification will confirm that the request has been submitted. An email confirming the request will go out to the person listed on the request as well as the <u>main contact of the organization</u>. KSDE will review the request and send an email notification to the person listed on the request as well as the <u>main contact of the organization</u> once the request has been processed. If approved, please log into the Directory Updates application and complete the rest of the information required for the building on the <u>Building Data page</u>.

The following are the fields appear on the Change Building Name page. Click each item to go to reporting guidance for that field (if not linked, the field is not editable and is for informational purposes only):

- <u>Select Building to Change</u>
- Location Address
- Submit Enrollment (Accreditation) *only visible if applicable*
- Building No
- County (organizations Home County)
- Building Level
- Org NCES ID only visible if applicable

- Building Type
- Building NCES ID only visible if applicable
- <u>New Name of Building</u>
- Date to Change
- Explanation for Changing Name
- <u>Requestor's Name</u>
- <u>Requestor's Phone Number</u>
- <u>Requestor's Email</u>

ANS DUC	Directory Updates	Org. #: D0112 Org. Name: Central Plains		Username: cwyckoff Access Level: KSDE Admi	n	
	Home	Changing Building Name				
	Report Contact	Select Building to Change V	Building No:	Building Level:	Building Type:	
	Open New Building	Location Address:	County:			
	Close Building	Accredited Building?				
	Change Building Name	New Name of Building	Date to Change (MM/DD/YYY	η	Explanation for Changing the Name (50 words or Less):	
	Reports					
1	Central Office					
•	Board President	Requestor's Name:	Requestor's Phone Number:		Requestor's Email:	
	Building Data					
	Submit				Submit	
	Logout					
0	Help					

Change Building Name

Field	Description
Building or Program to Change	 Select the building you want to change the name of from the building drop down box. The Address, County, Building No., Building Level & Building Type will then populate. <u>Note:</u> Any request of the following Special Education or Early Childhood Programs will be denied: Special Ed Program - Home Special Ed Program - Off Site Community Based Early Childhood Program - General
Name of New Building	Enter the new name of the building here.
Date to Change	Please give the date that you would like the name change to go into effect in MM/DD/YYY format.
Explanation for Changing the Name	Please give a short, fifty (50) words or less, explanation on why you are requesting to change the name of the building.

Reports

The Reports page gives you one "Print" report. Click **Print** to access the Print page.

		Directory Updates	Org. #: D0111 Org. Name: Doniphan West Schools	Username: PBRS066111 Access Level: District					
*	Home		Reports						
	Report Contact Open New Building Close Building		Print						
			6 2020 - KSDE Directory, All Rights Reserved. If Heip Date: (705) 296-7939 900 05V Jackson, Salite 106 Topeka, KS 66612						
	🛄 Change Building Name		All sessions with this server are subject to the KSDE Use Policy an	nd will be monitored and logged. Disconnect now if you do not consent to having your actions monitored and logged, or if you do not agree to comply with the KSDE Use Policy .					
📔 Reports									
1	1 Central Office								
-	Board President								
	🗒 Building Data								
	🖩 Submit								
•	🗭 Logout								
C) Help								

Print

The Print page has two links. One to KSDE's <u>Data Central</u> site, and one to instructions on how to print prior year Directory data from KSDE's <u>Data Central</u> site.

	IS TION	Directory Updates	Org. #: D0111 Username: PBRS066111 Org. Name: Doniphan West Schools Access Level: District	
	Home		Print	
	Report Contact		Kansas Educational Directory Reports via Data Central Printing Prior Year Directory Reports	
	Open New Building		mining mini teal Unesauj regions	
	Close Building		© 2020. KGDE Directory, AN Rights Reserved. 11 Help Deist: (2023) 267-333 900 SW Jackson, Suite 110 Topiak, KS 661 2	
	📱 Change Building Name		All sessions with this server are subject to the KSDE Use Policy and will be monitored and logged. Disconnect now if you do not consent to having your actions monitored and logged, or if you do not agree to comply v	vith the KSDE Use Policy .
P	Reports			
Â	Central Offic	e		
	Board Presid	ent		
	Building Data	a		
	Submit			
	Logout			
0	Help			

Central Office

The Central Office page is where you report organization wide information. The following are the fields you will find on the Central Office page. Click on each item to go to reporting guidance for that field (if not linked, the field is not editable and is for informational purposes only):

- Org #
- Org. Name
- County Name (organizations Home county)
- Org. Type
- Central Office Bldg #
- Org NCES ID only visible if applicable
- Location Address (Street, City, State & Zip)
- <u>Mailing Address</u> (Street, City, State & Zip)
- Year Construction Completed
- <u>Phone Number</u>
- Fax Number
- <u>Central Office Email Address</u>

- Website Address
- <u>Student Information System (SIS)</u>
- Email to Publish in Directory
- <u>Yearly Schedule</u> (# of Hours School was in Session the Previous Year, Opening & Closing Dates for the Current Year, School Term for the Current Year)
- <u>KIDS Student Transfer contacts</u>
- <u>Student Record Exchange contact</u>
- <u>Civil Rights Data Coordinator contact</u>
- <u>Foster Care Coordinator contact</u>
- Administrative Contacts

EDUCATION	Directory Updates	Org. Name: Shawnee Heights	Access Level: KSDE Ad	min							
House Report Contact	Central Off	ice									
	Org # D0450 Org Name Shannes Heights County Name. Org Type Public School Dahnds Sentral Office Bibly # 6035 Org Shannes NCE # 201210		KIDS Student Tra	nsfer Email (
E Close Building	1 A A A A A A A A A A A A A A A A A A A			HCL 3 4, 2012 100	First Name		Last Name		Email		
Change Building Name	< Previous Page	Next Page a		5899	Karla		Murray		murray@usd4540.nc	t -	
Reports				5400							
Control Office											
Econd President	Location Address	Street Address	City	State Zip	Student Record E	Exchange C	antaat				
🗄 Roliding Coto	(PO Boxes are NOT				First Name:	Excitative or	Last Name:		Email:		
1 Submit	accepted):				Martin		Stessman		stessmanm@usd4t	0 pet	
P Logest	Check if the Mailing A	Address is the same as the Location Address.		State Zip							
Ф Нер	Mailing Address:	Street Address City State Mailing Address: 4401 SE Shawnee Heights Rid Tecumseh KS			Civil Rights Data	Coordinator					
	Year Central Office Con	Year Central Office Construction Completed			First Name:		Last Name:		Email:		
	(Optional - YYYY) 0				Sara		Hoyer		hoyers@usd450.ne	t	
	Area Code Phone				Foster Care Coo	rdinator					
	785 379-580	0			First Name:		Last Name:		Email:		
	Area				Kristin		O****Brien		obrienk@usd450.ni	at	
	Code Fax										
	785 379-5810			Administrative C	ontacts						
	Central Office Ernal Address stassmann@june45b.ndt				Please list all key adr	ministrators asso	ociated with this building b	r taking time to look through th	he "Position" drop-down bo	x and list any personnel in this building that holds	s one of those positions.
					Depending on the org	panization type,	you are required to have s	pecific positions listed. Please	e see the User's Guide for	the required positions for each organization type.	
	www.usd450.net					n to add more lin	nes.To remove a contact y	ou added, check the box in the		ntact and they will be removed once you submit.	
	Student Information Sys	tem Used:	Other:		Delete	Title	First Name	Last Name	Buttox (JF, SF, II, III, etc.)	Position	Email Address
	(Please select at least o see your system in the li		^		1	М. ч	Star	Andorson		Technology Contect	andersenb@us6450.net
	"Other" and enter its nar	ne in the "Other" Bright Studont			2	Mr. ~	Slar	Anderson		Technology Plan Contact	andersonbiguse/150 net
	text box)	CIC	~		3	Ms ~	Tara	Cox		Transportation Director ~	cont@usd450.net
	Which email address	do you want printed in the directory? 🔘 Centra	al Office 🛞 Superintendent		4	Mu v	Decky	Grown		Homeleus Children & Youth Liamon ~	groen@und450.net
					5 🖂	M1. ~	Decky	Green		C Rate Coordinator	green@usd450.net
	Building Hours				6 🗆	Mt. v	Matt	Hirsch		Superintentent	hirschingusd400.net
	Number of hours a	chool was in session during the previous			7	Mr. ~	Nathan	Hofstra		Board Clerk	hofstrangjusd450.net
	school year.	th the least number of hours including parent	must be a number from 1,000 to 2,0	00	8 🗆	Ms. ~	Sara	Hoyor		Director of Counseling and Student Support Son ~	hoyers@usd150.nct
	bacher conference development.)	s and one-half of inservice or professional			9	Ms. ~	Sara	Hoyor		Licensed Personnel Report Contact	hoyers@usd150.net
	Opening Date: Sch year (MMDD/YYY	heduled opening date of the current school V):			Add						
	Closing Date: Sch year (MMDD/YYY	eduled closing date for the current school V):									Save
	As per K.S.A.72-3 O 1,116 hour plan	115, what school lerm has your district adopted for	or the current school year? 🛛 186 day	rs (6 hour-day plan)	e Previous Page	Next Page #					

Field	Organizations Applicable to	Description
Student Information System (SIS)	 Interlocals Private Schools (Accredited) Private Schools (Nonaccredited) Public School Districts Service Centers Special Education Cooperatives State Schools 	Select SIS from the list. If organization's SIS is not listed, choose "Other" and then type in the name of the SIS in the "Other" field next to the SIS list box. If the organization does not have a SIS, please select "None". <u>Note:</u> You may select more than one SIS by holding down the CTRL key and clicking all applicable SIS's.
Which Email Address do you want printed in the directory?	 Interlocals Private Schools (Accredited) Private Schools (Nonaccredited) Public School Districts Service Centers Special Education Cooperatives State Schools 	Select between the Central Office email (from Central Office Email address field) or the Superintendent's Email (from the Administrative Contacts section - the email for the contact with the Superintendent or Superintendent, Interim position) to be printed in the <u>published Directory</u> .
Yearly Sche	dule	
Number of Hours school was in session (previous school year)	 Private Schools (Accredited) Private Schools (Nonaccredited) Public School Districts State Schools 	Enter the number of hours school was in session during the previous year using the building with the least number of hours including parent teacher conferences and half of hours of in-service days.
Scheduled Opening Date (current year)	 Private Schools (Accredited) Private Schools (Non- Accredited) Public School Districts State Schools 	Enter the scheduled opening date of the current school year for students in MM/DD/YYYY format. <u>Note:</u> Please enter the date that the majority schools in your district will open.
Scheduled Closing Date (current year)	 Private Schools (Accredited) Private Schools (Non- Accredited) Public School Districts State Schools 	Enter the scheduled closing date of the current school year for students in the MM/DD/YYYY format. <u>Note:</u> Please enter the date that the majority schools in your district will close.
School Term (current year)	 Private Schools (Accredited) Private Schools (Non- Accredited) Public School Districts State Schools 	Choose either 186, 6-hour days or 1,116 hours for the current year's school term per <u>KSA 72-3115</u> .

Field	Organizations Applicable to	Description
KIDS Student Transfer Email Contacts	 Private Schools (Accredited) Private Schools (Non- Accredited) Public School Districts State Schools 	Enter the First and Last Name and Email Address of the person responsible for uploading student data to the KIDS web application. If there is not a specific person, please enter the main contact of the organization's information (i.e., Superintendent for Public School Districts). If your organization only has one contact, please enter the contacts information on both pages.
Student Record Exchange Contact	 Private Schools (Accredited) Private Schools (Non- Accredited) Public School Districts State Schools 	Enter the First and Last Name and Email Address of the person to receive emails from the Student Record Exchange web application when other organizations request records of a student that was enrolled or is currently enrolled within your organization. If your organization only has one contact, please enter the contacts information on both pages.
Civil Rights Data Coordinator	 Public School Districts School for Deaf School for Blind 	The person who KSDE will contact regarding the Civil Rights Data Collection (CRDC), which is collected every other school year by USDE's Office for Civil Rights (OCR). Every Public School District that receives federal funds is required by federal law to participate in the CRDC.
Foster Care Coordinator	• Public School Districts	Contact information for the person in charge of Foster Care for the organization. <u>Duties:</u> coordinates with the local Child Welfare Agency (CWA) to develop a process for implementing ESSA (Every Student Succeeds Act) provisions, leads the development of the best interest determination process, and develops and coordinates local transportation procedures. This person also facilitates the transfer of records, immediate enrollment of foster students and appropriate data sharing with CWAs.

Please list all key administrators associated with this building by taking time to look through the **Position** drop down box and list any personnel in this building that holds one of those positions. See the <u>Enhancements section</u> above for new positions added and consider adding contacts within your organization for these positions (if applicable).

- Click Add to insert a new row to add those contacts to your list.
- For any positions that have been eliminated, check their delete box. Once you save the page those contacts will be deleted.
- If there is a vacancy for a required position, please enter Vacant in the first name field, then leave all other fields blank. Not all required positions are allowed to be submitted with "Vacant". Please see below.

The following Positions are required; however, some are only required for specific organization types. See the table below to see which positions are required for your organization. Click on each position to go to the reporting guidance for that position:

Administrative Contacts

Organization Type	Required Positions
Private Schools (Accredited)	 <u>Counseling & Student Support Services Director</u> <u>Educator Licensure Coordinator</u>* <u>Kindergarten Readiness Snapshot (ASQ) Coordinator, District</u>* <u>Professional Development Council Chair</u> <u>Main Contact</u>: Superintendent <i>or Superintendent, Interim</i> (only need to enter if being printed in the <u>Published Directory</u>) <u><i>Or</i></u> Director <u><i>Or</i></u> Principal <u>Technology Contact</u>
Private Schools (Nonaccredited)	 <u>Educator Licensure Coordinator</u>* <u>Main Contact</u>: Superintendent <i>or Superintendent, Interim</i> (only need to enter if being printed in the <u>Published Directory</u>) <u><i>Or</i></u> Director <u><i>Or</i></u> Principal
State Schools	 <u>Test Coordinator, District</u>* <u>Educator Licensure Coordinator</u>* <u>Kindergarten Readiness Snapshot (ASQ) Coordinator, District</u>* <u>Licensed Personnel Report Contact</u> <u>Main Contact</u>: Superintendent <i>or Superintendent, Interim</i> (only need to enter if being printed in the <u>Published Directory</u>) <u>Or</u> Director <u>Technology Contact</u>
Interlocals	<u>Educator Licensure Coordinator</u> *
Service Centers	<u>Main Contact</u> : Superintendent <i>or Superintendent, Interim</i> (only need to

* Cannot enter "Vacant" in the first name field of the required contact.

Organization Type	Required Positions
Special Education Cooperatives	enter if being printed in the <u>Published Directory</u>) <u>Or</u> Executive Director <u>Or</u> Director • <u>Professional Development Council Chair</u>
Public School Districts	 Board Clerk Counseling & Student Support Services Director Test Coordinator, District * Educator Licensure Coordinator * E-Rate Coordinator Homeless Children & Youth Liaison * Kindergarten Readiness Snapshot (ASQ) Coordinator, District * Licensed Personnel Report Contact Maintenance of Effort Contact Professional Development Council Chair Superintendent (or Superintendent, Interim) * Technology (IT) Director Technology Contact Transportation Director

- Required positions that cannot be vacant are listed with an asterisk (*) in the list above or the table below and must have valid contact information entered before the page can be saved.
- Tip: For required positions already listed with a contact that is no longer in that position, simply update the line with the new contact information instead of checking the box to delete and adding a new line with the new contact.

If there is a line that needs deleted, but has a required position in it, simply change the position to one that is not required, like "Administrative Services".

Position	Organizations Applicable to	Description
Board Clerk	 Public School Districts 	Person that is the official Board Clerk for the districts School Board.
Counseling & Student Support Services Director	 Private Schools (Accredited) Public School Districts 	Staff that serves as a contact for school counseling, school mental health and/or social-emotional learning.
* Test Coordinator, District	Public School DistrictsState Schools	Contact for all required state assessments responsible for managing testing in their district and providing training to their staff regarding testing. This contact will be notified of all state assessment testing engine technology updates. Contact information is shared with ACT in which they will use to notify contact of test dates, delivery/return of testing materials, availability of test results, and other pertinent information.
* Educator Licensure Coordinator	 Interlocals Private Schools (Accredited) Private Schools (Nonaccredited) Public School Districts Service Centers Special Education Cooperatives State Schools 	Individuals that complete licensure requests for KSDE application submissions and help their teachers with the license/professional development process. They provide experience verification and professional development transcripts within the Online Licenses application, soon to be KLAS (Kansas Licensure Application System, on <u>KSDE's Web Applications site</u> .
<u>E-Rate</u> <u>Coordinator</u>	• Public School Districts	Applies for E-Rate funding, which ensures districts technical infrastructure meets best practices (FCC). Ensures federal and state funding are completed. Familiar with RFP process. Will be notified about E-Rate funding, application deadlines, state matching guidelines & training opportunities. Contact information will be shared with Education Superhighway, which assist districts in applying and attaining FCC guidelines for broadband requirements & BTU Consultants for additional support in training & technical assistance.

Position	Organizations Applicable to	Description
* <u>Homeless</u> <u>Children &</u> <u>Youth Liaison</u>	• Public School Districts	 Per US statute <u>42 U.S.C. § 11432(g)(1)(1)(i)</u>, public school districts are required to designate a person as the districts Homeless Children and Youth Liaison. This person is responsible for: Identify homeless children & youths through coordination activities with other entities & agencies. Ensure homeless children and youths enroll & have an equal opportunity to succeed in school. Ensure homeless families, children, and youths receive educational services for which such families, children, and youths are eligible. Ensure the parents or guardians of homeless children and youths are eligible. Ensure the parents or guardians of homeless children and youths are informed of the educational & related opportunities available to their children & are provided with opportunities to participate in them with their children. Ensure public notice of the educational rights of homeless children and youths is disseminated where such children and youths receive services under this chapter. Ensure the parent or guardian of a homeless child or youth & any unaccompanied youth is fully informed of all transportation services as described in this law (paragraph (1)(j)(iii)) & is assisted in accessing transportation to the school that is selected within this law under paragraph (3)(A). For questions on this position, please contact Maureen Ruhlman (<u>mruhlman@ksde.org</u>), Special Education and Title Services at (785) 296-1101.

Position	Organizations Applicable to	Description
 Kindergarten Readiness Snapshot (ASQ) Coordinator, District 	 Private Schools (Accredited) Public School Districts State Schools 	The person responsible for managing the Kindergarten Readiness Snapshot, which includes adding and deleting users for each elementary building in the ASQ Online system. KSDE will confirm that the District Coordinator is an ASQ Online "Program Administrator" for each building in the district that administers the ASQ. This contact will receive communication regarding Kindergarten Readiness Snapshot updates.
Maintenance of Effort Contact	 Public School Districts 	Point of contact within the organization that is knowledgeable of the use of special education funds. They will receive notifications from the Kansas Grants Reporting System to complete the Maintenance of Effort and Excess Costs reports.
Professional Development Council Chair	 Private Schools (Accredited) Public School Districts 	The organizations Professional Development Council (PDC) Chair. The PDC is the method by which licensed staff can earn points to renew their licenses and we use these contacts to create our PDC listserv of PDC to keep the PDC Chair informed.
Main Administrativ	e Contact	
	Service CentersSpecial Education	Main administrative contact for the organization that would be the equivalent of a Superintendent to a Public School District. This person will be required to approve user requests to organizations data that is provided via applications on <u>KSDE's Web Applications</u> <u>site</u> . <u>Note:</u> Only if Superintendent is selected to be <u>published in the</u> <u>Directory</u> will you be required to have a position of Superintendent (or Superintendent, Interim). Otherwise, you may enter one of the following positions as the main position: Executive Director, Director or Director, Special Education.

Position	Organizations Applicable to	Description
*Superintendent (or Superintendent, Interim) <u>Or</u> Director <u>or</u> Principal	(Accredited) • Private Schools	Main administrative contact for the organization that would be the equivalent of a Superintendent to a Public School District. This person will be required to approve user requests to organizations data that is provided via applications on <u>KSDE's Web Applications</u> <u>site</u> . <u>Note:</u> Only if Superintendent is selected to be <u>published in the</u> <u>Directory</u> will you be required to have a position of Superintendent (or Superintendent, Interim). Otherwise, you may enter one of the following positions as the main contact: Director or Principal.
*Superintendent (or Superintendent, Interim)	 Public School Districts 	Person that is the official Superintendent of the district as hired by the districts School Board. This person will be required to approve user requests to organizations data that is provided via applications on <u>KSDE's Web</u> <u>Applications site</u> . <u>Note:</u> If you have a vacancy for Superintendent, please change the position to "Superintendent, Interim", and enter the contact information for your Interim Superintendent. You may not have both positions and/or more than one contact listed for either position.
*Superintendent (or Superintendent, Interim) <u>Or</u> Director	• State Schools	Main administrative contact for the organization that would be the equivalent of a Superintendent to a Public School District. This person will be required to approve user requests to organizations data that is provided via applications on <u>KSDE's Web Applications</u> <u>site</u> . <u>Note:</u> Only if Superintendent is selected to be <u>published in the</u> <u>Directory</u> will you be required to have a position of Superintendent (or Superintendent, Interim). Otherwise, you may enter one of the following positions as the main contact: Director or Principal.
Technology (IT) Director	 Private Schools (Accredited) Public Schools Districts State Schools 	Point of contact for all technology updates for state assessment testing.

Position	Organizations Applicable to	Description
Technology Contact	 Public School Districts 	Point of contact for technology initiatives and opportunities that we help districts with such as Technology Super Highway and E-Rate.
Transportation Director	 Public Schools Districts 	This is a required position. Please enter the Transportation Director's contact name. This needs to be the person at your district responsible for transportation. If you have contracted out your transportation, this will be the person at your district responsible for the contract. This should NOT be a contact at the company you have the contract with.

PUBLIC SCHOOL DISTRICTS ONLY

Board President

The Board President page is only available for Public School Districts. This is where the School Board President's contact information is reported. Click on each item to go to reporting guidance for that field (if not linked, the field is not editable and is for informational purposes only):

- County (organizations Home County)
- Org NCES ID
- <u>Title</u> (Mr., Ms., Mrs., Dr., Rev., Miss)
- First Name

- Last Name
- <u>Suffix</u> (Jr., Sr., II, II, etc.)
- <u>Mailing Address</u> (Street, City, State & Zip)
- Email Address

KANSA EDUCA	Directory Updates	Org. #: D0111 Org. Name: Doniphan West Schools		Username: PBRSO66111 Access Level: District			
	Home	Board President					
	Report Contact	D0111 Doniphan West Schools County: Donipl Title	ean Org. NCES ID: 2000348 First Name		Last Name	Suffix (Jr, Sr, II, III, etc)	
	Open New Building	Mr. 🛩	Christie		Wyckoff	Up to 3 characters	
		Mailing Address	City		State	Zip	
	Close Building	2000 Delaware St	Lawrence		KS	66046	
	Change Building Name	Email Address					
•	Reports	aflen@gmail.com Save					
1	Central Office						« Previous Page Next Page »
	Board President						
8	Building Data						
8	Submit						
	Logout						
ø	Help						

Building Data

The Building Data page is where information for each building or program within the organization is reported. After clicking **Building Data** on the left-hand menu, the information showing will be for the first building in the **Building List box** on the top, right of the screen. To update or view a different building, select the building in the list, then click **Select**. After editing the information for the current selected building, click **Save**.

Tip:	Click Previous or Next at the top and bottom of the page to go to the previous building on the list or the next building on the list.
Note:	Clicking Previous when already on the first building in the list will open the page above the Building Data link on the left-hand menu (e.g., Board President page for Public School Districts or Central Office page for all other organizations).
	Clicking <mark>Next</mark> when already on the last building on the list, it will open the Submit page.

The following fields are found on the Building Data page. Click each item to go to reporting guidance for that field (if not linked, the field is not editable and is for informational purposes only):

- Building List box
- Bldg #
- County (organizations Home County)
- Org. NCES ID (only visible if applicable)
- Bldg. Name
- Org. Type
- Bldg. NCES ID (only visible if applicable)
- Bldg Level
- <u>District Located In</u> only visible for Private Schools (Accredited & Nonaccredited)
- Location Address (Street, City, State & Zip)
- Mailing Address (Street, City, State & Zip)
- Year Building Construction Completed
- Phone Number
- Fax Number
- Building Email Address
- Website Address
- County Building is Located

- <u>KIDS Student Transfer contacts</u>
- <u>Student Record Exchange contact</u>
- Email to Print in Directory
- Administrative Contacts
- Grades Offered
- <u>School Type</u> (Charter, Alternative, Magnet, Virtual, Print in Directory)
- <u>Service Location for Pre-School or</u> Kindergarten
- <u>Schedule</u> (Days in Session, Days per Week, Credits Required for Graduation, Class Periods)
- <u>Daily Schedule</u> (State & Dismiss Times, Total Length of Day, Lunch & Break Period Minutes & Total Class Time)
- <u>Pre-School Sessions</u> (Start & Dismissal Time, Lunch Minutes, Days per Week, Program Type) – *if* applicable
- <u>Kindergarten Sessions</u> (Start & Dismissal Time, Lunch Minutes, Days per Week, Program Type)

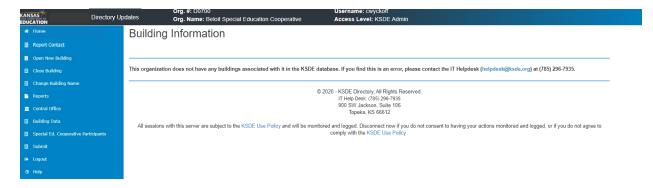
BUILDING DATA

DN	tes Org. #: S0521	artment of Corrections	A A	Isername: cwy access Level:	KSDF Admin							
ome	Building Informat			Lovel.								
eport Contact												
pen New Building									Lansing Correct			Select
lose Building								# 7437	Hutchinson Cor Winfield Correct	rectional Fa	cility	
								# 7459	El Dorado Corr Ellsworth Corre	ectional Cer	iter	
hange Building Name								# 7463 -	Larned Correct	ional Mental	Health Facility hool Topeka Juve	er i
eports								# 9675	Norton Correcti	onal Facility		
entral Office	Bldg. #: 7432	Bidg. Name: Lansi	ing Correctional	Facility								·
uilding Data	Org. Type: State Schools Org. NCES ID: 2000024	Bidg. Level: High		,								
		ge the name of a building or program, plea	ase use the appr	opriate links on t	he left hand mer	nu to make yo	ur request.					
ubmit												
ogout	« Previous Next »											
lelp												Save
		Street Address			City				State	-	7in	
	Location Address (PO Boxes are NOT accepted):	2000 Delaware St			City Topeka				KS] [2ip 66606-	
	Check if the Mailing Address is the	he same as the Location Address										
	Mailing Address:	Street Address or PO Box			City				State	n å	čip	
		2000 Delaware St			Topeka				KS		66606-	
	Year Building Construction Completed	u((1111)										
	Area											
	Code Phone 296-6321											
	Area											
	Code Fax											
	Building Email Address											
	Web Site Address											
	County Where Building is Located											
	KIDC Ctudent Transfer I	Email Cantasta										
	KIDS Student Transfer I First Name:		Last Name:					Email:				
	Karla		Murray						@usd450.net			
	Student Record Exchan	ige Contact										
			O'Brien					obrienk@	gusd450.net			
	Kristin											
		u want printed in the directory?	Building Email	Rrincipal/	Head Teacher							
	Which email address do you	u want printed in the directory? O		Principal/	Suffix (Jr	r.						
		u want printed in the directory? O I	Building Email Last name	Principal/	Suffix (Jr Sr,	r, Pos	ition			E	Email	
	Which email address do you			Principal/	Suffix (Jr	r, Pos	ition trincipal			E	Email obrienk@usd	450.net
	Which email address do you Delete Title	First name	Last name	Principal/	Suffix (Jr Sr,	r, Pos				E		450.net
	Which email address do you Delete Title Ms. ~	First name	Last name	Principal/	Suffix (Jr Sr,	r, Pos				E		450.net
	Which email address do you Delete Title Ms. ~ Add Grades Offered	First name Kristin	Last name O'Brien		Suffix (Ji Sr, II, III, etc	r, Pos :.)	trincipal				obrienk@usd	
	Which email address do you Delete Title Ms. ~ Add Grades Offered	First name Kristin ed Pre-School Aged Pre-School	Last name O'Brien	1st	Suffix (Jr Sr, II, III, etc 2nd 3rd	r, Pos :.) 4th 5	th 6th	7th e Grade	8th 9th Grade Grade	10th		Non-
	Which email address do you Delete Title Ms. ~ Add Grades Offered Pre-School Age	First name Kristin ed Pre-School Aged Pre-School	Last name O'Brien	1st Sten Grade G	Suffix (Jr Sr, II, III, etc 2nd 3rd	r. Pos) P 4th 5 Grade Gra	th 6th			10th	obrienk@usd	Non-
	Which email address do you Delete Title Ms. ~ Add Grades Offered Day Care Pre-School Age Without IEP	First name Kristin Pre-School Aged With IEP Aged At-Nis	Last name O'Brien	1st Sten Grade G	Suffix (Jr Sr, II, III, etc 2nd 3rd rade Grade	r. Pos) P 4th 5 Grade Gra	th 6th ade Grade	e Grade	Grade Grade	10th Grade	obrienk@usd 11th 12th Grade Grade	Non- Graded
	Which email address do you Delete Title Ms. ~ Add Grades Offered Grades Offered Day Care Without IEP Please select all that a Charter	First name Kristin Pre-School Aged With IEP Aged At-Ris Pre-School Aged At-Ris Aged you have a statement of the statement of	Last name O'Brien	n Grade G Wagnet	Suffix (Jr Sr, II, III, etc 2nd 3rd rade Grade	r. Pos .) P Grade Gra V S	trincipal th 6th ade Grade Z 2	e Grade	Grade Grade	Print Bu	obrienk@usd 11th 12th Grade Grade	Non- Graded
	Which email address do you Delete Title Ms. ~ Add Grades Offered Grades Offered Day Care Without IEP Please select all that a Charter	First name Kristin Pre-School Aged Pre-School Aged With IEP Aged At-Ris Agely to this building Alternative	Last name O'Brien	en Grade G	Suffix (Jr Sr, II, III, etc 2nd 3rd rade Grade	r. Pos .) P Grade Gra V S	trincipal th 6th ade Grade 2 2	e Grade	Grade Grade	10th Grade	obrienk@usd	Non- Graded
	Which email address do you Delete Title Ms. ~ Add Grades Offered Grades Offered Day Care Without IEP Please select all that a Charter	First name Kristin Pre-School Aged With IEP Aged At-Ris Pre-School Aged At-Ris Aged you have a statement of the statement of	Last name O'Brien	n Grade G Wagnet	Suffix (Jr Sr, II, III, etc 2nd 3rd rade Grade	r. Pos .) P Grade Gra V S	trincipal th 6th ade Grade Z 2	e Grade	Grade Grade	Print Bu	obrienk@usd	Non- Graded
	Which email address do you Delete Title Ms. ~ Add Grades Offered Grades Offered Day Care Without IEP Please select all that a Charter	First name Kristin Pre-School Aged Pre-School Aged With IEP Aged At-Ris Agely to this building Alternative	Last name O'Brien	n Grade G Wagnet	Suffix (Jr Sr, II, III, etc 2nd 3rd rade Grade	r. Pos .) P Grade Gra V S	trincipal th 6th ade Grade Z 2	e Grade	Grade Grade	Print Bu	obrienk@usd	Non- Graded
	Which email address do you Delete Title Ms. ~ Add Grades Offered Grades Offered Day Care Without IEP Please select all that a Charter B tebukting sense botton for any of Please select all that a	First name Kristin Pre-School Aged Pre-School Aged With IEP Aged At-Ris Agely to this building Alternative	Last name O'Brien	n Grade G Wagnet	Suffix (Jr Sr, II, III, etc 2nd 3rd rade Grade	r. Pos .) P Grade Gra V S	trincipal th 6th ade Grade Z 2	e Grade	Grade Grade	Print Bu	obrienk@usd	Non- Graded
	Which email address do you Delete Title Ms. ~ Add Grades Offered Day Care Pre-School Ag Without IEP Please select all that a Charter Please select all that a Charter Street School ~ ~	First name Kristin Pre-School Aged Pre-School Aged With IEP Aged At-Ris Agely to this building Alternative	Last name O'Brien	n Grade G Wagnet	Suffix (Jr Sr, II, III, etc 2nd 3rd rade Grade	r. Pos .) P Grade Gra V S	trincipal th 6th ade Grade Z 2	e Grade	Grade Grade	Print Bu	obrienk@usd	Non- Graded
	Which email address do you Delete Title Ms. ✓ Add Grades Offered Grades Offered Day Care Without IEP Please select all that at Charter In the building a service textion for any of Please select all that at Charter Select One ✓ Select One ✓	First name Kristin Pre-School Aged Pre-School Aged With IEP Aged At-Ris Agely to this building Alternative	Last name O'Brien k Kindergart	Magnet	Suffix (Ji, III, etc. Sr, II, III, etc. Arade Grade V V	r, Pos) P 4th 5 Grade Gra C 5 V S V S S S S S S S S S S S S S	rincipal th 6th ade Grade / /	e Grade	Grade Grade	Print Bu	obrienk@usd	Non- Graded
	Which email address do you Delete Title Ms. ~ Add Grades Offered Grades Offered Day Care Without IEP Please select all that a Charter Please select all that a Charter Select One ~ Schedule All High Schools will need to 1	First name Kristin	Last name O'Brien	Magnet	Suffix (Ji, III, etc. Sr, II, III, etc. Arade Grade V V	r, Pos) P 4th 5 Grade Gra C 5 V S V S S S S S S S S S S S S S	rincipal th 6th ade Grade / /	e Grade	Grade Grade	Print Bu	obrienk@usd	Non- Graded
	Which email address do you Delete Title Ms. ~ Add Grades Offered Grades Offered Day Care Pre-School Age Without IEP Please select all that a Charter Bit bit bidg a service toxicon fir are you Sectional of the section fir are you Section for the section for the section fir are you Section for the section for the section fir are you Section for the section for t	First name First name First name First name First name First name First name First name First name First name First name First name First n	Last name O'Brien	en Grade C Grade C Magnet	Suffix (JI, III, etc. Sr, II, III, etc. 2nd 3rd rade Grade 2 2	r, Pos) P 4th 5 Grade Gra C 5 V S V S S S S S S S S S S S S S	rincipal th 6th ade Grade / /	e Grade	Grade Grade	Print Bu	obrienk@usd	Non- Graded
	Which email address do you Delete Title Ms. ✓ Add Grades Offered Day Care Without IEP Please select all that at Charter Blease select all that at Charter Select One – ✓ Select One – ✓ Schedule All High Schools will need to I Number of days Class will (Must be a number from Number of School days at	First name First name First name First name Pre-School Aged Pre-School With IEP Aged At-Ris Aged At-Ris Aged It-Ris Aged At-Ris Aged At-Ris Aged At-Ris Aged At-Ris Aged At-Ris Aged At-Ris Aged At-Ris Aged At-Ris Aged At-Ris Aged At-Ris Aged At-Ris Aged At-Ris Aged At-Ris Aged A	Last name O'Brien	en Grade C Grade C Magnet	Suffix (JI, III, etc. Sr, II, III, etc. 2nd 3rd rade Grade 2 2	r, Pos) P 4th 5 Grade Gra C 5 V S V S S S S S S S S S S S S S	rincipal th 6th ade Grade / /	e Grade	Grade Grade	Print Bu	obrienk@usd	Non- Graded
	Which email address do you Delete Title Ms. ~ Add Grades Offered Grades Offered Day Care Pre-School Age Without IEP Please select all that a Charter Bit bit budg a seriek to kiten fir any o Sections Sections ~ Sections ~ Sections ~ Sections ~ Mumber of days class will (Must be a number from Number of School days at What are the total Units (c (Must be a number from	First name First name Kristin Pre-School Aged Pre-School Aged Ar-Ris Aged Ar-Ris Aged Ar-Ris Aged Ar-Ris Aged Ar-Ris Aged Ar-Ris Aged Ar-Ris Aged Ar-Ris Aged Ar-Ris Aged Ar-Ris Aged Ar-Ris Aged Ar-Ris Aged Ar-Ris Aged Ar-Ris Aged Ar-Ris Aged Ar-Ris Aged Ar-Ris Aged Ar-Ris Aged Ar-Ris Aged Ar-Ris Aged Ar-Ris Aged Ar-Ris Ag	Last name O'Brien	en Grade C Grade C Magnet 200 days per wee	Suffix (JI, III, etc. Sr, II, III, etc. 2nd 3rd rade Grade 2 2	r, Pos) P 4th 5 Grade Gra C 5 V S V S S S S S S S S S S S S S	rincipal th 6th ade Grade / /	e Grade	Grade Grade	Print Bu	obrienk@usd	Non- Graded

	lule										
Starting Tim	ie i	в	00	● am	0	om.					
Dismissal Ti	ime	3	00) am.	•	om.					
	_										
Total Length	n of Day	420	minu	ites							
Less: Lunch	Period	30	minu	ites							
Less: Break not include p periods))	minu	ites							
Total Class	Time	390	minu	ites							
riod. Please s		I Progr						ich period including any brea anual with questions. For fur			eding and following the lunch n Vosburgh
art	Lunch Minutes (Must be a number to 60):	from (Dismiss 'HH:MM):		Days Per Wee (Must be a nu 1-5):		Pre-School Program Ty	pe:		
tart IH:MM): 08:30) ([нн:мм): 11:30				Pre-School Program Ty Head Start	pe:	✓ 卸 Del	
art IH:MM): 08:30 Add Numb ndergarten ovide all inform e immediately se Ireland (rim art	(Must be a number to 60): 0 ber of saved Pre-Sche a Sessions mation for each Kindd y preceding and follo eland@ksde.org) at; Lunch Minutes	ergarte wing th	n Sessions: 1	TH:MM): 11:30 Dn. Class period. F 3. iismiss	times	(Must be a nut 1-5): 4 are required. I do not enter d Days Per Wee	mber from Report lunch pr uplicate sessio	Head Start eriod in minutes. If length va ns. Please refer to the Direc	ies, report the tory Manual wit	longest lunch period, ii	ncluding any break and passir r clarification, please contact
art (H:MM): 08:30 Add Numb ndergarten ovide all inform e immediately se Ireland (rim art H:MM):	(Must be a number to 60): 0 er of saved Pre-Scho n Sessions mation for each Kind y preceding and folio reland@ksde.org) at	ergarte wing th	n Sessions: 1	HH:MM): 11:30 on. Class period. F 3.	times	(Must be a nu 1-5): 4 are required. I do not enter d	mber from Report lunch pr uplicate sessio	Head Start	ies, report the tory Manual wit	longest lunch period, ii	
tart HH:MM): 08:30 Add Numb indergarten ovide all inform te immediately ses Ireland (rim art H:MM):	(Must be a number to 60): 0 er of saved Pre-Scho n Sessions mation for each Kindi y preceding and folio eland@ksde.org) at ; Lunch Minutes (Must be a number)	ergarte wing th	n Sessions: 1	TH:MM): 11:30 Dn. Class period. F 3. iismiss	times	(Must be a nut 1-5): 4 are required. I do not enter d Days Per Wee (Must be a nut	mber from Report lunch pr uplicate sessio	Head Start eriod in minutes. If length va ns. Please refer to the Direc	ies, report the tory Manual wit	longest lunch period, ii	

New Organizations

Organizations that are new to the Directory Updates application may see the following screen on the Building Data page instead of the above screen. In this case, please submit a request to <u>Open a New Building</u>.



Building List Box

All organizations will have this box. This box lists all buildings within the organization. There are two types of buildings as described below.

- <u>Schools:</u> Physical buildings that can be used as students' accountability or funding building within the KIDS application. Public School districts, State Schools and Private, Accredited Schools are required to submit enrollment within these buildings each year.
- <u>Programs:</u> May also be its own physical building, but can also be hosted within a school building. Program buildings can only be used as students' attendance building on student records submitted within the KIDS application.

A lot of programs listed are for Special Education and Early Childhood programs as required for information to be pulled for other state reporting. Most programs are easy to spot as the building name may have the organization number listed followed with one of the below program names, which coincide with the programs building level (in parentheses below):

- All Out of State (Out of State Building)
- Community Based Pre School
- Home
- Hospital
- Incarcerated
- K Time Program without SpEd (Early Childhood Program General)
- Off-site Non-Public Building (Off-Site Community Based)
- Public Off Campus (Public School Administered)
- Public Off Site Pre School (Off-Site Pre-School)
- Note: If you do not see a Special Education or Early Childhood program listed that should be, you will need to submit a request to <u>Open a New Building</u>.

The above Buildings and Building Levels listed above for Special Education & Early Childhood Programs are just an example of what may be listed for an organization. Most organizations will NOT have ALL of these, however, could have one, some or none.

Reporting Guidance

Field	Organizations Applicable to	Description
District Located in	 Private Schools (Accredited) Private Schools (Nonaccredited) 	Please select the Public School District boundaries the building is located in.
KIDS Student Transfer Email Contacts	 Public School Districts Private Schools (Accredited) Private Schools (Nonaccredited) State Schools 	Enter the First and Last Name and Email Address of the person responsible for uploading student data to the KIDS web application. If there is not a specific person, please enter the main contact of the organization's information (i.e., Superintendent for Public School Districts). If your organization only has one contact, please enter the contacts information on both pages.
		Program Buildings: This is a required field. Please enter the contact at the building the students within the program are associated with or enter the contact information of the main contact of the organization.
Student Record Exchange Contact	 Public School Districts Private Schools (Accredited) Private Schools (Nonaccredited) State Schools 	Enter the First and Last Name and Email Address of the person to receive emails from the Student Record Exchange web application when other organizations request records of a student that was enrolled or is currently enrolled within your organization. If your organization only has one contact, please enter the contacts information on both pages. <u>Note:</u> At one time we had the Superintendent's or Principal's information pre- populated to this field. However, if that is not the person that is really in charge of this position, please update to reflect the correct contact person.
		Program Buildings: This is a required field. Please enter the contact at the building the students within the program are associated with or enter the contact information of the main contact of the organization.
Address do you want printed in the	• All	Select between the Building email (from the Building Email address field) and the Principal's Email (from the Administrative Contacts section - the email for the contact with the Principal or Head Teacher position) to be printed in the <u>published Directory</u> .
directory?		<u>Special Education & Early Childhood Programs:</u> Select "Principal/Head Teacher".

Reporting Guidance

Field	Organizations Applicable to	Description
<u>Service</u> Location for <u>Pre-School</u> or Kindergarten	• All	If the building is a service location for Pre-School students, select "Yes" in the Pre-school drop-down menu to view and enter Pre-School Sessions. If the building is a service location for Kindergarten students, select "Yes" from the Kindergarten drop-down box (this will allow the Kindergarten Sessions section to appear if Kindergarten is not checked in the Grades Offered section). <u>Virtual Schools (Public School Districts only)</u> : Select "No" for both. *See the <u>Grades Offered and Enhancements</u> sections for more information.

Schedule	
Days in • A Session	Enter the number of days, in whole numbers (no decimals), that students will be in attendance for the current school
	Y은ər (e.g., the days you take attendance during the year). <u>Exclude:</u> In-service or parent-teacher conference days as this, along with data submitted on the End of Year Attendance report via the KIDS application, is used to compute Average Daily Attendance and Average Days in Membership. Therefore, accuracy is of the utmost importance.
	Special Education & Early Childhood Programs: If the program has a specific number of days students will be in attendance for the current school year, enter it here. Otherwise, enter the same as a building within the district.
Days per • A Week	Choose either 4-days or 5-days depending on how many days per week students will attend this building.
	Virtual Schools (Public School Districts only):Enter the same as thebrick-and-mortar building in the district with the samebuilding level (i.e., Virtual School building level = High School, use the sameschedule as the brick & mortar high school in the district).Note:If the Virtual School has a building level of "Other" (K-12), then use the schedule of the brick-and-mortar elementary school within the district.
	Special Education & Early Childhood Programs: choose either 4-days or 5-days depending on how many days per week students will be in attendance for the specific special education or pre-school program.

Reporting Guidance

Field	Organizations Applicable to	Description
Credits Required for Graduation	 Public School Districts Private Schools (Accredited) State Schools 	 <u>Buildings with Grade 11, 12 or Not Graded (Adults)</u>: Enter number of units (credits) required for graduation from this school building rounded to one (1) decimal (#.#). <u>Program Buildings (buildings within organizations not listed to the left)</u>: Enter "0".
Block Schedule	 Public School Districts Private Schools (Accredited) State Schools 	 Yes: Building will run on a block schedule for the year. <u>No:</u> Building will <i>not</i> run on a block schedule for the year. <u>Virtual Schools (Public School Districts only)</u>: Enter the same as the brick-and-mortar building in the district with the same building level (i.e., Virtual School building level = High School, use the same schedule as the brick & mortar high school in the district). <u>Note:</u> If the Virtual School has a building level of "Other" (K-12), then use the schedule of the brick-and-mortar elementary school within the district. <u>Program Buildings (buildings within organizations not listed to the left):</u> check "No".
Class Periods	 Public School Districts Private Schools (Accredited) State Schools 	Enter a number from 1-10 of the number of class periods in the building, excluding activity periods, based on the buildings bell schedule. If the building does not have a bell schedule or set class periods, enter "6". <u>Virtual Schools (Public school Districts only)</u> : Please enter the same as the brick-and-mortar building in the district with the same building level (i.e., Virtual School building level = High School, use the same schedule as the brick & mortar high school in the district). <u>Note:</u> If the Virtual School has a building level of "Other" (K-12), then use the schedule of the brick-and-mortar elementary school within the district. <u>Program Buildings (buildings within organizations not listed to the left)</u> : enter "1".

Please list all key administrators associated with this building by taking time to look through the **Position** drop-down box and list any personnel in this building that holds one of those positions. See the <u>Enhancements section</u> above for new positions added and consider adding contacts within your organization for these positions (if applicable).

- Click Add to insert an empty line to add those contacts to your list.
- For any positions that have been eliminated, check their delete box. Once you save the page those contacts will be deleted.
- If there is a vacancy for a required position, please enter Vacant in the first name field, then leave all other fields blank. *Not all required positions are allowed to be submitted with "Vacant". Please see below.*

The following Positions are required; however, some are only required for specific organization types. See the table below to see which positions are required for each organization type. Click on each position to go to the reporting guidance for that position:

Organization Type	Required Positions
Interlocals	Must have and contact listed but their position may be
Service Centers	Must have one contact listed, but their position may be
Special Education Cooperatives	whatever position best applies.
Private Schools	<u>Licensed Personnel Report Contact</u>
	<u>Principal or Head Teacher</u>
Public School Districts	 <u>Test Coordinator, Building</u>*
Fublic School Districts	Dropout Graduation Summary Report (DGSR) Contact *
State Schools	Licensed Personnel Report Contact
	<u>Principal or Head Teacher</u> *

* Cannot enter "Vacant" in the first name field of the required contact.

- Required positions that cannot be vacant are listed with an asterisk (*) in the list above or the table below and must have valid contact information entered before the page can be saved.
- Tip: For required positions already listed with a contact that is no longer in that position, simply update the line with the new contact information instead of checking the box to delete and adding a new line with the new contact.

If there is a line that needs deleted, but has a required position in it, simply change the position to one that is not required, like "Administrative Services".

* Cannot enter "Vacant" in the first name field of the required contact.

Position	Organizations Applicable to	Description
* Test Coordinator, Building	 Public School Districts State Schools 	The staff member responsible for test coordination at each building. Contact information is shared with ACT in which they will use to notify contact of test dates, delivery/return of testing materials, availability of test results, and other pertinent information.
 Dropout Graduation Summary Report (DGSR) Contact 	 Private Schools (Accredited) Public School Districts State Schools 	The person that is responsible for reviewing and validating unresolved student exits, non-graduates, and dropouts and is familiar with the state and district dropout and graduation requirements as they report on the Dropout/Graduation Summary Report application within <u>KSDE's Web Applications site</u> . The Dropout Graduation Summary Report is reviewed and validated annually in October by all accredited schools in Kansas. This person should also be familiar with the process of submitting records to the KIDS web application.

Daily Schedule

This section is required for Public Schools Districts, Private Schools (Accredited), and State Schools (optional for all other organizations).

Virtual Schools (Public School Districts only): Please use the same schedule as the brick-and-mortar building in the district with the same building level (i.e., Virtual School building level = High School, use the same schedule as the brick & mortar high school in the district). If the Virtual School has a building level of "Other" (K-12), than use the schedule of the traditional brick-and-mortar elementary school in the district.

Starting Time

Enter the time class will start for the day with the hour (number 1-12) in the first field and the minute (number 00-59) in the second field. Choose either AM or PM for the time.

Special Education & Early Childhood Programs

This will be the starting time of the daily bell schedules for special education and pre-school programs with set schedules. Otherwise, use the following:

Program	Guidance		
K Time Program w/o SpEd (Early Childhood Program – General)	Enter 8:00 AM – input "8" in the first field and "00" in the second field. Choose AM.		
Incarceration	Use the start time of the local high school with the hour (number 1-12) in the first field & the minute (number 00-59) in the second field. Choose AM or PM.		
Home			
Off Site Non-Public Buildings (Off Site Community Based)	Enter the starting time of the standard bell schedules for		
Community Based Pre-School	Pre-School and K-12. You may use the starting time for an elementary school within the district by entering the hour		
Public Off Campus (Public School Administered)	(number 1-12) in the first field & the minute (number 00-59) in the second field. Choose AM or PM.		
Public Off Site Pre School (Off Site Preschool)			

Dismissal Time

Enter the time students will leave for the day with the hour (number 1-12) in the first field and the minute (number 00-59) in the second field. Choose either AM or PM for the time.

Dismissal Time

Special Education & Early Childhood Programs

This will be the dismissal time of the daily bell schedules for special education and pre-school programs with set schedules. Otherwise, use the following:

Program	Description		
K Time Program w/o SpEd	Enter 4:00 PM – input "4" in the first field and "00" in the second field. Choose PM.		
Home			
Off Site Non-Public Buildings (Off Site Community Based)	Enter the dismissal time of the standard bell schedules for		
Community Based Pre-School	Pre-School and K-12. You may use the dismissal time for an elementary school within the district by entering the hour		
Public Off Campus (Public School Administered)	(number 1-12) in the first field & the minute (number 00-59) in the second field. Choose AM or PM.		
Public Off Site Pre School (Off Site Preschool)			
Incarceration	Use the dismissal time for the local high school with the hour (number 1-12) in the first field & the minute (number 00-59) in the second field. Choose AM or PM.		

Total Length of Day

The total length of day field will autofill based on the Starting Time and Dismissal Time.

Lunch Period

Enter the number of minutes students are at lunch plus the minutes allowed for passing time either before or after lunch. If passing times before and after are not the same length, include the shortest passing time with the lunch minutes; the other passing time can be counted as class time and will not be entered here.

- If there are multiple lunch sessions, enter the session most of the students use.
- If a recess occurs immediately before or after lunch, the recess minutes should be included with the lunch minutes as well as the passing time between recess and lunch.

Lunch Period

Special Education & Pre-School Programs

★ If a recess occurs immediately before or after the lunch period, the recess minutes will also need to be included with the lunch period minutes as well as the passing time between recess and lunch.

<u>Preschool ONLY:</u> exclude lunch minutes for Preschool buildings if lunch is accompanied with a licensed educator; this is considered class time.

Program	Description		
K Time Program w/o SpEd	Enter "0"		
Incarceration	Use the same lunch minutes as the local high school with the number of minutes a student is at lunch plus the minutes allowed for passing (either before or after lunch, pick the shortest passing time if applicable). The other passing time, either to or from lunch, can be counted as class time*.		
Home			
Off Site Non-Public Buildings (Off Site Community Based)	Enter the lunch minutes of the standard ball schedules for		
Community Based Pre-School	Enter the lunch minutes of the standard bell schedules for Pre-School and K-12. You may use the same lunch minutes as an elementary school within the district*.		
Public Off Campus (Public School Administered)			
Public Off Site Pre School (Off Site Preschool)			

Break Periods

This must be a number from 0 to 60 and will be the sum of the following:

- Total minutes of any passing time that is longer than 10 minutes.
- Total minutes of any recess time that is longer than 15 minutes (limited to one midmorning and one mid-afternoon recess).
- Notes: Exclude lunch minutes as those should be accounted for in the Lunch Period minutes above. Passing times that are 10 minutes or less are counted as class time and are also excluded here.

Do not enter sessions just for the time an itinerant student is receiving services.

Break Periods

Special Education & Pre-School Programs

Exclude: lunch minutes (should be accounted for in the Lunch Period minutes above) and passing times that are 10 minutes or less (as they are counted as class time).

<u>Preschool ONLY:</u> exclude snack time for Preschool buildings if snack time is accompanied with a licensed educator; this is considered class time.

Program	Description		
Home			
Off Site Non-Public Buildings (Off Site Community Based)			
Community Based Pre-School	Enter the break minutes of the standard bell schedules for Pre-School and K-12. You may use the same break minutes		
Public Off Campus (Public School Administered)	as an elementary school within the district.		
Public Off Site Pre School (Off Site Preschool)			
K Time Program w/o SpEd	Enter "0"		
Incarceration	Use the break minutes for the local high school. Enter the combined total of all minutes of any passing time or breaks that are longer than 10 minutes. This must be a number from 0 to 60.		

Total Class Time

After entering Starting Time, Dismissal Time, Lunch Period & Break Periods, the total Class Time field will autofill.

Pre-School Sessions

This section is required if the building is a service location for pre-school students. For elementary schools that do not have a pre-school program, but serve pre-school students on a walk-in basis, enter standard schedule and select **All other district sponsored preschool** for the Pre-School Program Type.

If there will be more than one Pre-School Session type in the building, click Add under first session to enter an additional Pre-School Session.

Start

Enter the starting time of the specified Pre-School Program Type in HH:MM format.

Special Education & Early Childhood Programs

Program	Description		
Home			
Off Site Non-Public Buildings (Off Site Community Based)	Use the starting time for an elementary school within the		
Community Based Pre-School	district. Enter in the following format: HH:MM.		
Public Off Site Pre School (Off Site Preschool)			
K Time Program w/o SpEd	Enter "08:00"		
Public Off Campus (Public School Administered)	Input the starting time for the program using the following format: HH:MM.		
Incarceration	Use the start time of the local high school using the following format: HH:MM.		

Lunch Minutes

Enter the length in minutes of the total combined breakfast, lunch and break period minutes for the specified Pre-School Program Type including the passing time immediately before and after the lunch period. If the length varies, report the longest lunch period up to 60 minutes.

Special Education & Early Childhood Programs

* If a recess occurs immediately before or after the lunch period, the recess minutes will also need to be included in your lunch period minutes as well as the passing time between recess and lunch.

Program	Description			
K Time Program w/o SpEd	Enter "0"			
Home				
Off Site Non-Public Buildings (Off Site Community Based)	Enter the combined breakfast, lunch and break period minutes as an elementary school within the district*.			
Community Based Pre School				
Public Off Campus (Public School Administered)				
Incarceration	Use the same lunch minutes (including break period minutes) as the local high school with the number of minutes a student is at lunch plus the minutes allowed for passing (either before or after lunch, pick the shortest passing time if applicable). The other passing time, either to or from lunch, can be counted as class time*.			
Public Off Site Pre School	Input the same lunch minutes as an elementary school in the district*.			

Dismiss

Enter the dismissal time of the specified Pre-School Program Type in HH:MM format.

Special Education & Early Childhood Programs

Program	Description			
Home				
Off Site Non-Public Buildings (Off Site Community Based)	Jse the dismissal time for an elementary school within the			
Community Based Pre School	district in the following format: HH:MM.			
Public Off Site Pre School (Off Site Preschool)				
K Time Program w/o SpEd	Enter 4:00 PM – input "4" in the first field and "00" Choose PM.			
Public Off Campus	Enter the dismissal time for the program. Enter the hour (number 1-12) in the first field & the minute (number 00-59) in the second field. Choose AM or PM.			
Incarceration	Use the dismissal time for the local high school with the hour (number 1-12) in the first field & the minute (number 00-59) in the second field. Choose AM or PM.			

Days per Week

Enter the number of days per week students will be attending school at this building for this Pre-School Program Type. This must be a whole number from 1 to 5.

Pre-School Program Type

Choose the type of Pre-school Program from the drop-down list the schedule is for.

Program Type	Description		
Head Start	Pre-school program administered by the US Department of Health & Human Services.		
Pre-School Aged At- Risk	KSDE administered grant program for pre-school age students defined as "At Risk".		
Integrated Special Ed (>50% IEP)	Pre-school program with more than 50% IDEA students and integrated with less than 50% of non-IDEA peers.		
Reserve Mainstream Spec Ed (<50% IEP)	Pre-school program with less than 50% IDEA students and integrated with more than 50% of non-IDEA peers.		
All other district sponsored preschool	Pre-school program designed primarily for children without disabilities. <u>Includes:</u> community-based preschool, private pre-schools, district run Universal pre- schools, etc.		

Total Sessions

This number shows next to the "Add" button and will update once the page is saved.

Kindergarten Sessions

This section is required for all organizations and appears if "Kindergarten" is checked under <u>Grades Offered</u> or "Yes" is selected in the Kindergarten drop-down box within the <u>Service</u> <u>Location question</u>.

If there will be more than one Kindergarten Program Type in the building, click Add under first session to enter an additional Kindergarten Session.

<u>5-Year-Old Preschoolers</u>: For funding purposes, students that are 5-years old on or before August 31, should be enrolled as Kindergarteners even if they will attend preschool classes. If the 5-Year-Old Preschoolers attend on a different schedule than your Kindergartners, please click Add and enter the schedule for the 5-Year-Old Preschoolers.

Virtual Schools (Public School Districts only): Please use the same schedule as the traditional brickand-mortar elementary school in the district. This should also match the schedule entered as the <u>Daily Schedule</u>.

Notes: Sessions does <u>NOT</u> equal classes. If you have several classes that have the same schedule, you only need to enter one session for that time schedule.

You are to enroll 5-Year-Old Pre-School students as Kindergartners. Therefore, you will need to make sure to enter a session for these students if their session is different than other Kindergarteners.

Do not enter sessions just for the time an itinerant student is receiving services.

Kindergarten Sessions

Field	Description
Start	Enter the starting time of the specified Kindergarten session in HH:MM format.
Lunch Minutes	Enter the length in minutes of the lunch period for the specified Kindergarten session including the passing time immediately before and after the lunch period. If the length varies, report the longest lunch period. Make sure the time is in HH:MM format.
Dismiss	Enter the dismissal time of the specified Kindergarten Session in HH:MM format.
Days per Week	Enter the number of days per week students will be attending school at this building for this Kindergarten Session. This must be a number from 1 to 5.
Program Type	Choose the type of Kindergarten program from the drop down list the schedule is for.
Total Sessions	This number shows next to the "Add" button and will update once you save the page.

Participants

This page is only available to Service Centers, Interlocals, Special Education Cooperatives & Infant Toddler Networks and lists the participating members of the organization. On the left-hand menu, this page will be labeled with the Organization Type name followed by "Participants" (e.g., for a Service Center, this page will be labeled "Service Center Participants").

	tory Upda	ites	Org. #: D070 Org. Name:)0 Beloit Special Educ	ation Cooper	ative	Username: c Access Leve	wyckoff I: KSDE Admin		
# Home		Special Education Cooperatives								
Report Contact	c	Central Office Building #: 9769								
Open New Building		Location Addres		Location City: Topeka		Location Zipco				
E Close Building		Mailing Address: Phone Number:			ailing City: T x Number:	lopeka	Mailing Zipcode	Zipcode: 66606		
Change Building Name										
Reports	4	Add new Parti	cipating Orga	inization or Buildi	ng					
Central Office	e e	Please Select the School District D0107 Rock Hills				Please Select the School involved or Select "All Buildings/Central Office" # 2969 - All Buildings/Central Office			Add Organization or Building	
 Building Data Special Ed. Cooperative Particlear 	12.				# 2969 - All B					
 Special Ed. Cooperative Participar Submit 	nts -									
e Legeut	(Current Participants Org. # Organization Name								
C Help						Bldg. # Bldg Name		Sponsor		
		Delete	D0107	Rock Hills			2969	Rock Hills Schools Central Office	No	
	t	Delete	D0272	Waconda			2168	Cawker City Dist Mitchell Co	No	
	l.	Delete	D0298	Lincoln			2828	Lincoln Dist Lincoln Co	No	
	C	Delete	D0299	Sylvan Grove			2856	Sylvan Unified Dist Lincoln Co	No	
	Delete D0700 Beloit Special Education Cooperat		tion Cooperath	/e	9769	Beloit Special Education Cooperative	No			
		« Previous Page Next Page »								

This is where these organizations will add and remove other organizations or buildings as members of their organization.

To add an entire organization or just a building within another organization, select the organization from the School District drop-down list and then select All Buildings (to select the entire organization) or a specific building from the Building drop-down list. Click Add Organization or Building to add the entity selected to your "Current Participants" list.

To remove an organization or building from the "Current Participants" list, click **Delete** next to the organization or building you would like to remove.

If you need to change the sponsoring organization, please call School Finance at (785) 296-3872.

Submit (Check Data)

The Submit page/Check Data page lists all <u>Warnings</u> and <u>Errors</u> within the Directory information entered for the organization. Before you will be able to submit, you will need to correct all <u>Errors</u>. Click **Next Page** (at the bottom) to go to the Report Contact page. Once you have corrected all <u>Errors</u> a "Submit" button will appear. Please make sure to double-check any <u>Warnings</u> then click **Submit** to electronically sign off on the organizations Directory information for the <u>published Directory</u>.

- Remember: Organizations only need to submit once a year by August 20. Once all organizations are submitted the <u>published Directory</u> will be created. Therefore, if any changes need to be made after submission, the organizations Directory does not need to be submitted again. When the page is saved with the update, it will be reflected in the Directory Updates database as well as all places pulling that information. The <u>Data Central reports</u> are a good check as they will update automatically after you save the data.
- Note: The <u>KSDE Educational Directory</u> is published once per year in the fall. Therefore, any changes made after August may not be reflected.

Warnings

Warnings are alerts letting you know you did not fill out an optional field. They are there to make sure you do not accidentally leave a field that pertains to your organization blank.

Note: You may submit the Directory even if you have warnings on this screen.

Errors

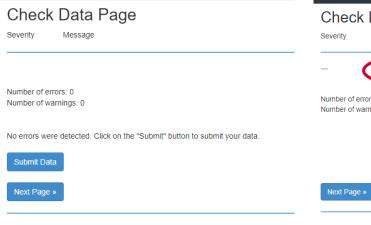
If a data field has an error, it must be addressed and fixed before the Directory Updates can be submitted. Use the left-hand menu to navigate to the pages that have errors or click **Next Page** to go to the Central Office page.

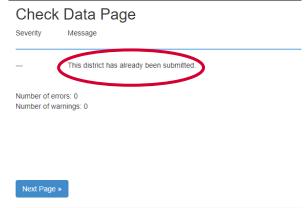
Note: The top screenshot below is <u>NOT</u> a representation of <u>ALL</u> the error or warning messages.

The second screenshot is what the screen should look like when ready to submit.

The third screenshot is what the screen will look like when already submitted.

ANSA		s	Org.#: D0450 Username: cwyckoff Org. Name: Shawnee Heights Access Level: KSDE Admin
*	Home	Check	Data Page
	Report Contact	Severity	Message
	Open New Building	Error	Please enter the name and email address of your district's Maintenance of Effort Contact.
	Close Building	Error Error Error	Please enter the name and email address of your district's Homeless Children & Youth Liaison. Please enter the name and email address of your district's Transportation Director. Please enter the name and email address of your district's Educator Licensrue Coordinator.
	Change Building Name	Error Error	Please enter the name of your district's Professional Development Council Chair. Please enter the District Test Coordinator.
	Reports	Error Error Error	Please enter the Kindergarten Readiness Snapshot (ASQ) Coordinator for your District. The District's number of hours school was in session was not entered. The District's scheduled opening date of school was not entered.
	Central Office	Error	The District's scheduled upening date of school was not emerged. The District's school term was not entered. You have not reviewed the information for USD 450 - Off Site Non Public Buildings (Building # 6937).
	-central Office	Error Error	You have not reviewed the information for Berryton Elem (Building # 6938). You have not reviewed the information for USD 450 - Home (Building # 6939).
	Building Data	Error Error Error	You have not reviewed the information for Shawnee Heights Elem (Building # 6940). You have not reviewed the information for USD 450 - Private/Parochial Non-Accredited (Building # 6941). You have not reviewed the information for USD 450 - Community-Based Preschool (Building # 6943).
	Submit	Error Error	You have not reviewed the information for Shavnee Heights High (Building # 6944). You have not reviewed the information for Shavnee Heights Hiddle (Building # 6945).
•	Logout	Error Error Error	You have not reviewed the information for Tecumseh North Elem (Building # 6946). You have not reviewed the information for USD 450 - K Time Program W/O SPED (Building # 6947).
	Help	Error Error	You have not reviewed the information for Tecumseh South Eltem (Building ≇ 6946). The KIDS Student Transfer Email Contact # 1 Name and/or Email were not entered for USD 450 - Off Site Non Public Buildings (Building ≇ 6937). The KIDS Student Transfer Email Contact # 1 Name and/or Email were not entered for Berryton Eltem (Building ≇ 6938).
		Error Error	The KIDS Student Transfer Email Conlact # 1 Name and/or Email were not entered for USD 450 - Home (Building # 6939). The KIDS Student Transfer Email Conlact # 1 Name and/or Email were not entered for Shawnee Heights Elem (Building # 6940).
		Error Error Error	The KIDS Student Transfer Email Contact # 1 Name and/or Email were not entered for USD 450 - Private/Parochal Non-Accredied Building # 6941). The KIDS Student Transfer Email Contact # 1 Name and/or Email were not entered for USD 450 - Community-Based Preschool (Building # 6943). The KIDS Student Transfer Email Contact # 1 Name and/or Email were not entered for Shawnee Heights High (Building # 6944).
		Error Error	The KIDS Student Transfer Email Contact # 1 Name and/or Email were not entered for Shawnee Heights Middle (Building # 6945). The KIDS Student Transfer Email Contact # 1 Name and/or Email were not entered for Shawnee Heights Middle (Building # 6946).
		Error	The KIDS Student Transfer Email Contact # 1 Name and/or Email were not entered for USD 450 - K Time Program W//O SPED (Building # 6947). The KIDS Student Transfer Email Contact # 1 Name and/or Email were not entered for Tecumsch South Elem (Building # 6948).
		Error Error Error	The Student Record Exchange Email Contact Name and/or Email were not entered for USD 450 - Off Site Non Public Building # 6937). The Student Record Exchange Email Contact Name and/or Email were not entered for USD 450 - Home (Building # 6939). The Student Record Exchange Email Contact Name and/or Email were not entered for USD 450 - Private/Parochial Non-Accredited (Building # 6941).
		Error	The Student Record Exchange Email Contact Name and/or Email were not entered for USD 450 - Community-Based Preschool (Building # 6943).
			ferrors: 81
		Number o	fwarnings: 6
		Next Pa	ge >





Logout

This link will log you out of all KSDE web applications.

Help

This link will download the PDF of this users' guide or open in a new browser tab.

Tips

Printing Report

When you have completed your Directory, we suggest printing each page from your browser (you can save as a PDF if you keep electronic records) so you have for reference for the following year. This is especially helpful for Special Education & Early Childhood Program buildings.

Tip: Before printing each page, shrink them down to ~60%. Then, the layout should look exactly as it does on the screen.

Saving Data



<u>PLEASE SAVE FREQUENTLY!</u> This is important so work is not lost due to the application timing out. Data is not saved or

submitted until you receive a pop-up, like the screenshot to the right, confirming.

Tip: The first-time logging into the Directory Updates application, please take time to print (may print as PDF) each page (make sure to print each building on the Building Data page) to see what information is needed or to see what was rolled over from the previous school year and may need to be updated. Fill in the information on your printed copy, then send it off to others (if needed) to confirm information is correct. Once all the information collected, login and update the Directory Updates quick and easy.

Contacts

KSDE Web Applications

Difficulty working with KSDE web applications or password help, please contact:

KSDE Help Desk <u>helpdesk@ksde.org</u> (785) 296-7935

Directory Updates

For assistance or guidance on how to report a specific data element, please contact:

Sara McCullah	<u>smccullah@ksde.org</u>	(785) 296-4972
Rose Ireland	<u>rireland@ksde.org</u>	(785) 296-4973

For assistance or guidance on how to report a specific data element for Special Education or Early Childhood Programs, please contact:

Mason Vosburgh <u>mvosburgh@ksde.org</u> (785) 296-4945

For more information, contact:

School Finance (785) 296-6321



Kansas State Department of Education 900 S.W. Jackson Street, Suite 356 Topeka, Kansas 66612-1212 www.ksde.org